

INOBITEC DICOM Server (PACS)

DICOM Conformance Statements

Version 2.10.0

Contents

1	Ove	rview			5
2	Intro 2.1 2.2 2.3 2.4	Audier Definit	on History nce ions	<pre>/</pre>	12 12
3	Netv	vorking	J		14
	3.1	Impler	nentation	Model	14
		3.1.1	Applicat	ion Data Flow	14
		3.1.2	Function	al Definition of Application Entities	15
			3.1.2.1	Definition of INOBITEC DICOM Server (PACS) Store Service AE	15
			3.1.2.2	Functional Definition of INOBITEC DICOM Server (PACS) MWL	
				Service AE	
	~ ~	3.1.3		cing of Real World Activities	
	3.2				
		3.2.1		ervice Application Entity Specifications	
			3.2.1.1	SOP Classes	
			3.2.1.2 3.2.1.3	Association Establishment Policy	
			3.2.1.3	Association Initiation Policy	
		3.2.2		rvice Application Entity Specification	
		5.2.2	3.2.2.1	SOP Classes	
			3.2.2.2	Association Establishment Policy	
			3.2.2.3	Association Initiation Policy	
			3.2.2.4	Association Acceptance Policy	
	3.3	Physic	al Netwo	rk Interfaces	
		3.3.1	Supporte	ed Communication Stacks	83
		3.3.2	TCP/IP S	Stack	83
		3.3.3	Physical	Network Interfaces	84
		3.3.4	Addition	al Protocols	84
			3.3.4.1	WADO	84
		3.3.5	Security	Profiles	86

4	Configuration	87
	4.1 AE Title/Presentation Address Mapping	87
	4.2 Remote AE Title	87
	4.3 Parameters	87
5	Media Interchange	89
6	Support for Extended Character Sets	90
7	Security	91
	7.1 Security Profiles	91

Preface

INOBITEC DICOM Server (PACS) is an implementation of an IHE (Integrating the Healthcare Enterprise) compliant Image Archive and Report Repository. This includes the capabilities

- to store and retrieve and send various kinds of DICOM Objects such as:
 - 1. Images from multiple modalities,
 - 2. Grayscale Presentation States [GSPS], which specifies the presentations of images as grayscaling, zoom, text and graphical annotations,
 - 3. Key Objects [KO], which specifies a particular selection of images for a specified reason and with an attached note,
 - 4. Structured Reports [SR].
- to process DICOM Modality Performed Procedure Step [MPPS] messages from modalities and forward them to the Order Filler.

INOBITEC DICOM Server (PACS) is a server application. Its Web-based User Interface (WebAdmin) is intended for system configuration and monitoring by system administrators. There is an integrated Inobitec Web DICOM Viewer for review and post-processing of diagnostic medical images and information (this document is not describes conformance statements for Inobitec Web DICOM Viewer).

1. Overview

INOBITEC DICOM Server (PACS) is a system that provides services for safe storage and retrieve of DICOM object such Images, Key Image Notes, Presentation States, Structured Reports and others. INOBITEC DICOM Server (PACS) supports the following IHE Integration Profiles:

- Access to Radiology Information
- Consistent Presentation of Images
- Evidence Documents
- Key Image Note
- Scheduled Workflow
- Basic Security

INOBITEC DICOM Server (PACS) supports the following network services:

Networking SOP Classes	User of Service (SCU)	Provider of Service (SCP)
Transfer		
Stored Print Storage	Yes	Yes
Hardcopy Grayscale Image Storage	Yes	Yes
Hardcopy Color Image Storage	Yes	Yes
Computed Radiography Image Storage	Yes	Yes
Digital X-Ray Image Storage For Presentation	Yes	Yes
Digital X Ray Image Storage For Processing	Yes	Yes
Digital Mammography X-Ray Image Storage For Presentation	Yes	Yes
Digital Mammography X-Ray Image Storage For Processing	Yes	Yes
Digital Intra Oral X-Ray Image Storage For Presentation	Yes	Yes
Digital Intra Oral X-Ray Image Storage For Processing	Yes	Yes

Networking SOP Classes	User of Service (SCU)	Provider of Service (SCP)
CT Image Storage	Yes	Yes
Enhanced CT Image Storage	Yes	Yes
Legacy Converted Enhanced CT Image Storage	Yes	Yes
Ultrasound Multiframe Image Storage RETIRED	Yes	Yes
Ultrasound Multiframe Image Storage	Yes	Yes
MR Image Storage	Yes	Yes
Enhanced MR Image Storage	Yes	Yes
MR Spectroscopy Storage	Yes	Yes
Enhanced MR Color Image Storage	Yes	Yes
Legacy Converted Enhanced MR Image Storage	Yes	Yes
Nuclear Medicine Image Storage RETIRED	Yes	Yes
Ultrasound Image Storage RETIRED	Yes	Yes
Ultrasound Image Storage	Yes	Yes
Enhanced US Volume Storage	Yes	Yes
Secondary Capture Image Storage	Yes	Yes
Multiframe Single Bit Secondary Capture Image Storage	Yes	Yes
Multiframe Grayscale Byte Secondary Capture Image Storage	Yes	Yes
Multiframe Grayscale Word Secondary Capture Image Storage	Yes	Yes
Multiframe True Color Secondary Capture Image Storage	Yes	Yes
Standalone Overlay Storage RETIRED	Yes	Yes
Standalone Curve Storage RETIRED	Yes	Yes
Twelve Lead ECG Waveform Storage	Yes	Yes
General ECG Waveform Storage	Yes	Yes
Ambulatory ECG Waveform Storage	Yes	Yes
Hemodynamic Waveform Storage	Yes	Yes
Cardiac Electrophysiology Waveform Storage	Yes	Yes
Basic Voice Audio Waveform Storage	Yes	Yes

Networking SOP Classes	User of Service (SCU)	Provider of Service (SCP)
General Audio Waveform Storage	Yes	Yes
Arterial Pulse Waveform Storage	Yes	Yes
Respiratory Waveform Storage	Yes	Yes
Standalone Modality LUT Storage RETIRED	Yes	Yes
Standalone VOI LUT Storage RETIRED	Yes	Yes
Grayscale Softcopy Presentation State Storage	Yes	Yes
Color Softcopy Presentation State Storage	Yes	Yes
Pseudo Color Softcopy Presentation State Storage	Yes	Yes
Blending Softcopy Presentation State Storage	Yes	Yes
XA XRF Grayscale Softcopy Presentation State Storage	Yes	Yes
Grayscale Planar MPR Volumetric Presentation State Storage	Yes	Yes
Compositing Planar MPR Volumetric Presentation State Storage	Yes	Yes
Advanced Blending Presentation State Storage	Yes	Yes
Volume Rendering Volumetric Presentation State Storage	Yes	Yes
Segmented Volume Rendering Volumetric Presentation State Storage	Yes	Yes
Multiple Volume Rendering Volumetric Presentation State Storage	Yes	Yes
X-Ray Angiographic Image Storage	Yes	Yes
Enhanced XA Image Storage	Yes	Yes
X-Ray Radiofluoroscopic Image Storage	Yes	Yes
Enhanced XRF Image Storage	Yes	Yes
X-Ray Angiographic Bi Plane Image Storage RETIRED	Yes	Yes
X-Ray 3D Angiographic Image Storage	Yes	Yes
X-Ray 3D Craniofacial Image Storage	Yes	Yes
Breast Tomosynthesis Image Storage	Yes	Yes
Breast Projection X-Ray Image Storage For Presentation	Yes	Yes
Breast Projection X-Ray Image Storage For Processing	Yes	Yes

Networking SOP Classes	User of Service (SCU)	Provider of Service (SCP)
Intravascular Optical Coherence Tomography Image Storage For Presentation	Yes	Yes
Intravascular Optical Coherence Tomography Image Storage For Processing	Yes	Yes
Nuclear Medicine Image Storage	Yes	Yes
Parametric Map Storage	Yes	Yes
Raw Data Storage	Yes	Yes
Spatial Registration Storage	Yes	Yes
Spatial Fiducials Storage	Yes	Yes
Deformable Spatial Registration Storage	Yes	Yes
Segmentation Storage	Yes	Yes
Surface Segmentation Storage	Yes	Yes
Tractography Results Storage	Yes	Yes
Real World Value Mapping Storage	Yes	Yes
Surface Scan Mesh Storage	Yes	Yes
Surface Scan Point Cloud Storage	Yes	Yes
VL Image Storage RETIRED	Yes	Yes
VL Endoscopic Image Storage	Yes	Yes
Video Endoscopic Image Storage	Yes	Yes
VL Microscopic Image Storage	Yes	Yes
Video Microscopic Image Storage	Yes	Yes
VL Slide Coordinates Microscopic Image Storage	Yes	Yes
VL Photographic Image Storage	Yes	Yes
Video Photographic Image Storage	Yes	Yes
Ophthalmic Photography 8-Bit Image Storage	Yes	Yes
Ophthalmic Photography 16-Bit Image Storage	Yes	Yes
Stereometric Relationship Storage	Yes	Yes
Ophthalmic Tomography Image Storage	Yes	Yes
Wide Field Ophthalmic Photography Stereographic Projection Image Storage	Yes	Yes

Networking SOP Classes	User of Service (SCU)	Provider of Service (SCP)
Wide Field Ophthalmic Photography 3D Coordinates Image Storage	Yes	Yes
Ophthalmic Optical Coherence Tomography En Face Image Storage	Yes	Yes
Ophthalmic Optical Coherence Tomography Bscan Volume Analysis Storage	Yes	Yes
VL Whole Slide Microscopy Image Storage	Yes	Yes
VL Multiframe Image Storage RETIRED	Yes	Yes
Lensometry Measurements Storage	Yes	Yes
Autorefraction Measurements Storage	Yes	Yes
Keratometry Measurements Storage	Yes	Yes
Subjective Refraction Measurements Storage	Yes	Yes
Visual Acuity Measurements Storage	Yes	Yes
Spectacle Prescription Report Storage	Yes	Yes
Ophthalmic Axial Measurements Storage	Yes	Yes
Intraocular Lens Calculations Storage	Yes	Yes
Macular Grid Thickness And Volume Report Storage	Yes	Yes
Ophthalmic Visual Field Static Perimetry Measurements Storage	Yes	Yes
Ophthalmic Thickness Map Storage	Yes	Yes
Corneal Topography Map Storage	Yes	Yes
Basic Text SR Storage	Yes	Yes
Enhanced SR Storage	Yes	Yes
Comprehensive SR Storage	Yes	Yes
Comprehensive 3D SR Storage	Yes	Yes
Extensible SR Storage	Yes	Yes
Procedure Log Storage	Yes	Yes
Mammography CAD SR Storage	Yes	Yes
Key Object Selection Document Storage	Yes	Yes
Chest CAD SR Storage	Yes	Yes

Networking SOP Classes	User of Service (SCU)	Provider of Service (SCP)
X-Ray Radiation Dose SR Storage	Yes	Yes
Radiopharmaceutical Radiation Dose SR Storage	Yes	Yes
Colon CAD SR Storage	Yes	Yes
Implantation Plan SR Document Storage	Yes	Yes
Acquisition Context SR Storage	Yes	Yes
Simplified Adult Echo SR Storage	Yes	Yes
Patient Radiation Dose SR Storage	Yes	Yes
Planned Imaging Agent Administration SR Storage	Yes	Yes
Performed Imaging Agent Administration SR Storage	Yes	Yes
Content Assessment Results Storage	Yes	Yes
Encapsulated PDF Storage	Yes	Yes
Encapsulated CDA Storage	Yes	Yes
Encapsulated STL Storage	Yes	Yes
Positron Emission Tomography Image Storage	Yes	Yes
Legacy Converted Enhanced PET Image Storage	Yes	Yes
Standalone PET Curve Storage RETIRED	No	Yes
Enhanced PET Image Storage	Yes	Yes
Basic Structured Display Storage	Yes	Yes
CT Defined Procedure Protocol Storage	Yes	Yes
CT Performed Procedure Protocol Storage	Yes	Yes
Protocol Approval Storage	Yes	Yes
RT Image Storage	Yes	Yes
RT Dose Storage	Yes	Yes
RT Structure Set Storage	Yes	Yes
RT Beams Treatment Record Storage	Yes	Yes
RT Plan Storage	Yes	Yes
RT Brachy Treatment Record Storage	Yes	Yes
RT Treatment Summary Record Storage	Yes	Yes

Networking SOP Classes	User of Service (SCU)	Provider of Service (SCP)
RT Ion Plan Storage	Yes	Yes
RT Ion Beams Treatment Record Storage	Yes	Yes
RT Physician Intent Storage	Yes	Yes
RT Segment Annotation Storage	Yes	Yes
RT Radiation Set Storage	Yes	Yes
CArm Photon Electron Radiation Storage	Yes	Yes
RT Beams Delivery Instruction Storage	Yes	Yes
RT Brachy Application Setup Delivery Instruction Storage	Yes	Yes
Hanging Protocol Storage	Yes	Yes
Generic Implant Template Storage	Yes	Yes
Implant Assembly Template Storage	Yes	Yes
Implant Template Group Storage	Yes	Yes
Workflow Management		
Modality Worklist - FIND	No	Yes
Modality Performed Procedure Step	Yes	Yes
Query/Retrieve		
Patient Root Q/R - FIND	Yes	Yes
Study Root Q/R - FIND	Yes	Yes
Study Root Q/R - MOVE	Yes	Yes
Study Root Q/R - GET	No	Yes
Storage Commitment Push	Yes	Yes
Connectivity Verification		1
Verification	Yes	Yes

2. Introduction

2.1 Revision History

Revision 1	May 2016	Initial draft
Revision 2	January 2020	Update to version 2.0
Revision 3	July 2020	Update to version 2.1
Revision 4	July 2020	Update to version 2.2
Revision 5	September 2020	Update to version 2.3
Revision 6	October 2020	Update to version 2.4
Revision 7	February 2021	Update to version 2.5

2.2 Audience

The reader of this document is concerned with software design and/or system integration issues.

It is assumed that the reader of this document is familiar with the DICOM 3.0 Standard and with the terminology and concepts which are used in this standard.

This document specifies the compliance of INOBITEC DICOM Server (PACS) to file reading/writing and file transferring support to the DICOM 3.0 standard.

2.3 Definitions

Acronym/Terms	Definition
AE	Application Entity
AET	Application Entity Title
ANSI	American National Standards Institute
DICOM	Digital Imaging and Communications in Medicine
DIMSE-C	DICOM Message Service Element-Composite
DIMSE-N	DICOM Message Service Element-Normalized
PDU	Protocol Data Unit

Acronym/Terms	Definition
SCP	Service Class Provider
SCU	Service Class User
SOP	Service Object Pair
UID	Unique Identifier
WADO	Web Access to DICOM Persitent Objects

2.4 References

[DICOM]

Digital Imaging and Communications in Medicine (DICOM), NEMA PS 3.2-2019e, 2019

3. Networking

3.1 Implementation Model

3.1.1 Application Data Flow

INOBITEC DICOM Server (PACS) is logically divided in 2 different DICOM Application Entities: Store Service and MWL Service.

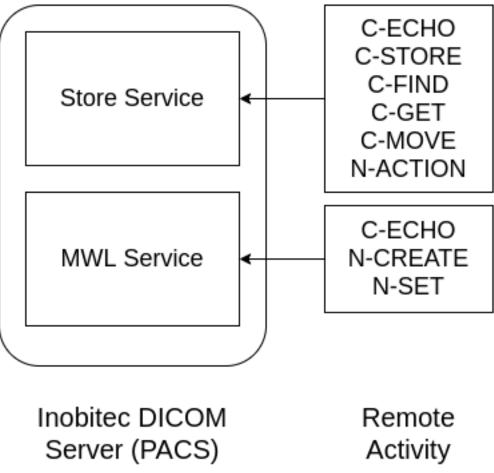


Figure 1 - The Application Data Flow Diagram

The Store Service AE implements the DICOM Storage Service Class, the Verification Service Class, the DICOM Storage Commitment Service as SCU and as SCP and Query/Retrieve Services.

The MWL Service AE implements the Verification Service Class, the Basic Worklist Management Service Class and the DICOM Modality Performed Procedure Step Service. The Application Entities (AEs) SCP & SCU detailed in the application data flow diagram are all included in the INOBITEC DICOM Server (PACS). They may be invoked multiple times and the instances may operate simultaneously and asynchronously.

3.1.2 Functional Definition of Application Entities

3.1.2.1 Definition of INOBITEC DICOM Server (PACS) Store Service AE

INOBITEC DICOM Server (PACS) Store Service Application Entity waits for another application to connect at the presentation address configured for its Application Entity Title. When another application connects, the Store Service AE expects it to be a DICOM application.

The Store Service AE will accept Association with Presentation Contexts for SOP Classes for Verification, Storage, Storage Commitment and Query/Retrieve Service Classes.

DICOM Instances received in a Storage Request are filed on local (attached/mounted) file system(s). A subset of attributes from received Instances is also stored in records local database.

Once received a Retrieve (Move) request, Query/Retrieve Server AE will initiate a new association and send the requested instances to the Move Destination AE.

INOBITEC DICOM Server (PACS) can be run in department mode. In this case all received DICOM Instances will be send to the Central Server Application Entity with new association. When Retrieve (Move) or Query/Retrieve request is received, new association with Central Server Application Entity will be initiated and query will be resend.

3.1.2.2 Functional Definition of INOBITEC DICOM Server (PACS) MWL Service AE

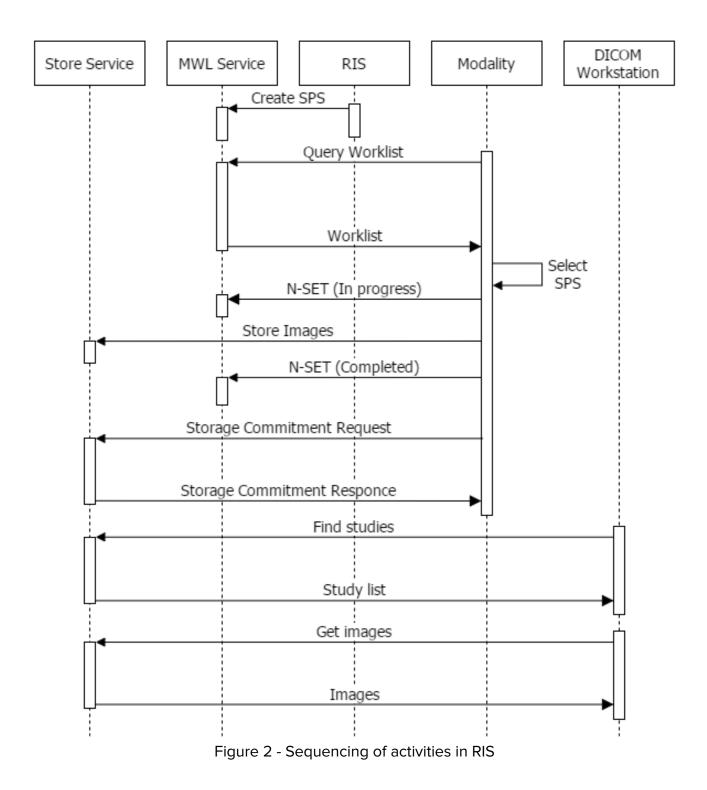
INOBITEC DICOM Server (PACS) MWL Service Application Entity waits for another application to connect at the presentation address configured for its Application Entity Title. When another application connects, the Modality Worklist Server AE expects it to be a DICOM application.

The MWL Service AE will accept Associations with Presentation Contexts for SOP Classes of the Verification, Modality Worklist and Modality Performed Procedure Step Service Classes.

The MWL Service AE stores the received MPPS instances in the local database. When a Modality Worklist Find request is received, Modality Worklist Server AE will query the local database for a list of Scheduled Procedure Steps matching the query and will return a pending C-Find response for each match.

3.1.3 Sequencing of Real World Activities

All the application entities are asynchronous processes that can run at the same time. All DICOM objects are indexed and stored in the INOBITEC DICOM Server (PACS) database, when received. INOBITEC DICOM Server (PACS) can only send DICOM objects that are stored and indexed in the INOBITEC DICOM Server (PACS) database. INOBITEC DICOM Server (PACS) must be running on the operating system to offer the applications entities (SCP). Example of activities of the INOBITEC DICOM Server (PACS) integrated with RIS on fig.2.



INOBITEC DICOM Server (PACS) can be run in department mode. In this case, all receiving and already stored files will be send to the central application entity (other PACS). Example of activities of INOBITEC DICOM Server (PACS) running in department mode on fig.3.

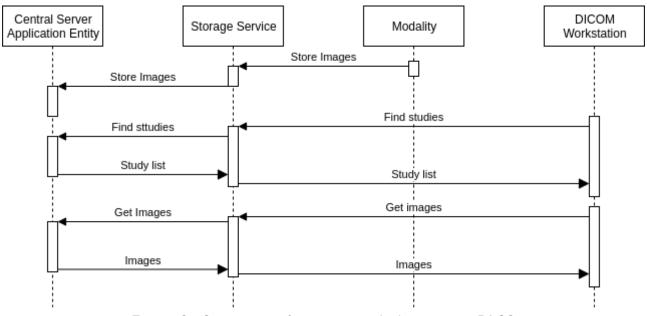


Figure 3 - Sequence of activities with department PACS

3.2 AE Specifications

3.2.1 Store Service Application Entity Specifications

3.2.1.1 SOP Classes

INOBITEC DICOM Server (PACS) Store Service Application Entity for C-STORE provides Standard Conformance to the following SOP Classes:

SOP Class Name	SOP Class UID	SCU	SCP
Verification SOP Class	1.2.840.10008.1.1	Yes	Yes
Storage Commitment Push Model SOP Class	1.2.840.10008.1.20.1	Yes	Yes
Stored Print Storage	1.2.840.10008.5.1.1.27	Yes	Yes
Hardcopy Grayscale Image Storage	1.2.840.10008.5.1.1.29	Yes	Yes
Hardcopy Color Image Storage	1.2.840.10008.5.1.1.30	Yes	Yes
Computed Radiography Image Storage	1.2.840.10008.5.1.4.1.1.1	Yes	Yes
Digital X-Ray Image Storage For Presentation	1.2.840.10008.5.1.4.1.1.1	Yes	Yes
Digital X Ray Image Storage For Processing	1.2.840.10008.5.1.4.1.1.1.1	Yes	Yes
Digital Mammography X-Ray Image Storage For Presentation	1.2.840.10008.5.1.4.1.1.1.2	Yes	Yes

SOP Class Name	SOP Class UID	SCU	SCP
Digital Mammography X-Ray Image Storage For Processing	1.2.840.10008.5.1.4.1.1.2.1	Yes	Yes
Digital Intra Oral X-Ray Image Storage For Presentation	1.2.840.10008.5.1.4.1.1.3	Yes	Yes
Digital Intra Oral X-Ray Image Storage For Processing	1.2.840.10008.5.1.4.1.1.3.1	Yes	Yes
CT Image Storage	1.2.840.10008.5.1.4.1.1.2	Yes	Yes
Enhanced CT Image Storage	1.2.840.10008.5.1.4.1.1.2.1	Yes	Yes
Legacy Converted Enhanced CT Image Storage	1.2.840.10008.5.1.4.1.1.2.2	Yes	Yes
Ultrasound Multiframe Image Storage RETIRED	1.2.840.10008.5.1.4.1.1.3	Yes	Yes
Ultrasound Multiframe Image Storage	1.2.840.10008.5.1.4.1.1.3.1	Yes	Yes
MR Image Storage	1.2.840.10008.5.1.4.1.1.4	Yes	Yes
Enhanced MR Image Storage	1.2.840.10008.5.1.4.1.1.4.1	Yes	Yes
MR Spectroscopy Storage	1.2.840.10008.5.1.4.1.1.4.2	Yes	Yes
Enhanced MR Color Image Storage	1.2.840.10008.5.1.4.1.1.4.3	Yes	Yes
Legacy Converted Enhanced MR Image Storage	1.2.840.10008.5.1.4.1.1.4.4	Yes	Yes
Nuclear Medicine Image Storage RETIRED	1.2.840.10008.5.1.4.1.1.5	Yes	Yes
Ultrasound Image Storage RETIRED	1.2.840.10008.5.1.4.1.1.6	Yes	Yes
Ultrasound Image Storage	1.2.840.10008.5.1.4.1.1.6.1	Yes	Yes
Enhanced US Volume Storage	1.2.840.10008.5.1.4.1.1.6.2	Yes	Yes
Secondary Capture Image Storage	1.2.840.10008.5.1.4.1.1.7	Yes	Yes
Multiframe Single Bit Secondary Capture Image Storage	1.2.840.10008.5.1.4.1.1.7.1	Yes	Yes
Multiframe Grayscale Byte Secondary Capture Image Storage	1.2.840.10008.5.1.4.1.1.7.2	Yes	Yes
Multiframe Grayscale Word Secondary Capture Image Storage	1.2.840.10008.5.1.4.1.1.7.3	Yes	Yes
Multiframe True Color Secondary Capture Image Storage	1.2.840.10008.5.1.4.1.1.7.4	Yes	Yes
Standalone Overlay Storage RETIRED	1.2.840.10008.5.1.4.1.1.8	Yes	Yes

SOP Class Name	SOP Class UID	SCU	SCP
Standalone Curve Storage RETIRED	1.2.840.10008.5.1.4.1.1.9	Yes	Yes
Twelve Lead ECG Waveform Storage	1.2.840.10008.5.1.4.1.1.9.1.1	Yes	Yes
General ECG Waveform Storage	1.2.840.10008.5.1.4.1.1.9.1.2	Yes	Yes
Ambulatory ECG Waveform Storage	1.2.840.10008.5.1.4.1.1.9.1.3	Yes	Yes
Hemodynamic Waveform Storage	1.2.840.10008.5.1.4.1.1.9.2.1	Yes	Yes
Cardiac Electrophysiology Waveform Storage	1.2.840.10008.5.1.4.1.1.9.3.1	Yes	Yes
Basic Voice Audio Waveform Storage	1.2.840.10008.5.1.4.1.1.9.4.1	Yes	Yes
General Audio Waveform Storage	1.2.840.10008.5.1.4.1.1.9.4.2	Yes	Yes
Arterial Pulse Waveform Storage	1.2.840.10008.5.1.4.1.1.9.5.1	Yes	Yes
Respiratory Waveform Storage	1.2.840.10008.5.1.4.1.1.9.6.1	Yes	Yes
Standalone Modality LUT Storage RETIRED	1.2.840.10008.5.1.4.1.1.10	Yes	Yes
Standalone VOI LUT Storage RETIRED	1.2.840.10008.5.1.4.1.1.11	Yes	Yes
Grayscale Softcopy Presentation State Storage	1.2.840.10008.5.1.4.1.1.11.1	Yes	Yes
Color Softcopy Presentation State Storage	1.2.840.10008.5.1.4.1.1.11.2	Yes	Yes
Pseudo Color Softcopy Presentation State Storage	1.2.840.10008.5.1.4.1.1.11.3	Yes	Yes
Blending Softcopy Presentation State Storage	1.2.840.10008.5.1.4.1.1.11.4	Yes	Yes
XA XRF Grayscale Softcopy Presentation State Storage	1.2.840.10008.5.1.4.1.1.11.5	Yes	Yes
Grayscale Planar MPR Volumetric Presentation State Storage	1.2.840.10008.5.1.4.1.1.11.6	Yes	Yes
Compositing Planar MPR Volumetric Presentation State Storage	1.2.840.10008.5.1.4.1.1.11.7	Yes	Yes
Advanced Blending Presentation State Storage	1.2.840.10008.5.1.4.1.1.11.8	Yes	Yes
Volume Rendering Volumetric Presentation State Storage	1.2.840.10008.5.1.4.1.1.11.9	Yes	Yes
Segmented Volume Rendering Volumetric Presentation State Storage	1.2.840.10008.5.1.4.1.1.11.10	Yes	Yes

SOP Class Name	SOP Class UID	SCU	SCP
Multiple Volume Rendering Volumetric Presentation State Storage	1.2.840.10008.5.1.4.1.1.11.11	Yes	Yes
X-Ray Angiographic Image Storage	1.2.840.10008.5.1.4.1.1.12.1	Yes	Yes
Enhanced XA Image Storage	1.2.840.10008.5.1.4.1.1.12.1.1	Yes	Yes
X-Ray Radiofluoroscopic Image Storage	1.2.840.10008.5.1.4.1.1.12.2	Yes	Yes
Enhanced XRF Image Storage	1.2.840.10008.5.1.4.1.1.12.2.1	Yes	Yes
X-Ray Angiographic Bi Plane Image Storage RETIRED	1.2.840.10008.5.1.4.1.1.12.3	Yes	Yes
X-Ray 3D Angiographic Image Storage	1.2.840.10008.5.1.4.1.1.3.1.1	Yes	Yes
X-Ray 3D Craniofacial Image Storage	1.2.840.10008.5.1.4.1.1.3.1.2	Yes	Yes
Breast Tomosynthesis Image Storage	1.2.840.10008.5.1.4.1.1.3.1.3	Yes	Yes
Breast Projection X-Ray Image Storage For Presentation	1.2.840.10008.5.1.4.1.1.13.1.4	Yes	Yes
Breast Projection X-Ray Image Storage For Processing	1.2.840.10008.5.1.4.1.1.13.1.5	Yes	Yes
Intravascular Optical Coherence Tomography Image Storage For Presentation	1.2.840.10008.5.1.4.1.1.14.1	Yes	Yes
Intravascular Optical Coherence Tomography Image Storage For Processing	1.2.840.10008.5.1.4.1.1.14.2	Yes	Yes
Nuclear Medicine Image Storage	1.2.840.10008.5.1.4.1.1.20	Yes	Yes
Parametric Map Storage	1.2.840.10008.5.1.4.1.1.30	Yes	Yes
Raw Data Storage	1.2.840.10008.5.1.4.1.1.66	Yes	Yes
Spatial Registration Storage	1.2.840.10008.5.1.4.1.1.66.1	Yes	Yes
Spatial Fiducials Storage	1.2.840.10008.5.1.4.1.1.66.2	Yes	Yes
Deformable Spatial Registration Storage	1.2.840.10008.5.1.4.1.1.66.3	Yes	Yes
Segmentation Storage	1.2.840.10008.5.1.4.1.1.66.4	Yes	Yes
Surface Segmentation Storage	1.2.840.10008.5.1.4.1.1.66.5	Yes	Yes
Tractography Results Storage	1.2.840.10008.5.1.4.1.1.66.6	No	Yes
Real World Value Mapping Storage	1.2.840.10008.5.1.4.1.1.67	Yes	Yes
Surface Scan Mesh Storage	1.2.840.10008.5.1.4.1.1.68.1	No	Yes
Surface Scan Point Cloud Storage	1.2.840.10008.5.1.4.1.1.68.2	No	Yes

SOP Class Name	SOP Class UID	SCU	SCP
VL Image Storage RETIRED	1.2.840.10008.5.1.4.1.1.77.1	Yes	Yes
VL Endoscopic Image Storage	1.2.840.10008.5.1.4.1.1.77.1.1	Yes	Yes
Video Endoscopic Image Storage	1.2.840.10008.5.1.4.1.1.77.1.1.1	Yes	Yes
VL Microscopic Image Storage	1.2.840.10008.5.1.4.1.1.77.1.2	Yes	Yes
Video Microscopic Image Storage	1.2.840.10008.5.1.4.1.1.77.1.2.1	Yes	Yes
VL Slide Coordinates Microscopic Image Storage	1.2.840.10008.5.1.4.1.1.77.1.3	Yes	Yes
VL Photographic Image Storage	1.2.840.10008.5.1.4.1.1.77.1.4	Yes	Yes
Video Photographic Image Storage	1.2.840.10008.5.1.4.1.1.77.1.4.1	Yes	Yes
Ophthalmic Photography 8-Bit Image Storage	1.2.840.10008.5.1.4.1.1.77.1.5.1	Yes	Yes
Ophthalmic Photography 16-Bit Image Storage	1.2.840.10008.5.1.4.1.1.77.1.5.2	Yes	Yes
Stereometric Relationship Storage	1.2.840.10008.5.1.4.1.1.77.1.5.3	Yes	Yes
Ophthalmic Tomography Image Storage	1.2.840.10008.5.1.4.1.1.77.1.5.4	Yes	Yes
Wide Field Ophthalmic Photography Stereographic Projection Image Storage	1.2.840.10008.5.1.4.1.1.77.1.5.5	No	Yes
Wide Field Ophthalmic Photography 3D Coordinates Image Storage	1.2.840.10008.5.1.4.1.1.77.1.5.6	No	Yes
Ophthalmic Optical Coherence Tomography En Face Image Storage	1.2.840.10008.5.1.4.1.1.77.1.5.7	No	Yes
Ophthalmic Optical Coherence Tomography Bscan Volume Analysis Storage	1.2.840.10008.5.1.4.1.1.77.1.5.8	No	Yes
VL Whole Slide Microscopy Image Storage	1.2.840.10008.5.1.4.1.1.77.1.6	Yes	Yes
VL Multiframe Image Storage RETIRED	1.2.840.10008.5.1.4.1.1.77.2	No	Yes
Lensometry Measurements Storage	1.2.840.10008.5.1.4.1.1.78.1	Yes	Yes
Autorefraction Measurements Storage	1.2.840.10008.5.1.4.1.1.78.2	Yes	Yes
Keratometry Measurements Storage	1.2.840.10008.5.1.4.1.1.78.3	Yes	Yes
Subjective Refraction Measurements Storage	1.2.840.10008.5.1.4.1.1.78.4	Yes	Yes
Visual Acuity Measurements Storage	1.2.840.10008.5.1.4.1.1.78.5	Yes	Yes

SOP Class Name	SOP Class UID	SCU	SCP
Spectacle Prescription Report Storage	1.2.840.10008.5.1.4.1.1.78.6	Yes	Yes
Ophthalmic Axial Measurements Storage	1.2.840.10008.5.1.4.1.1.78.7	Yes	Yes
Intraocular Lens Calculations Storage	1.2.840.10008.5.1.4.1.1.78.8	Yes	Yes
Macular Grid Thickness And Volume Report Storage	1.2.840.10008.5.1.4.1.1.79.1	Yes	Yes
Ophthalmic Visual Field Static Perimetry Measurements Storage	1.2.840.10008.5.1.4.1.1.80.1	Yes	Yes
Ophthalmic Thickness Map Storage	1.2.840.10008.5.1.4.1.1.81.1	No	No
Corneal Topography Map Storage	1.2.840.10008.5.1.4.1.1.82.1	No	No
Basic Text SR Storage	1.2.840.10008.5.1.4.1.1.88.11	Yes	Yes
Enhanced SR Storage	1.2.840.10008.5.1.4.1.1.88.22	Yes	Yes
Comprehensive SR Storage	1.2.840.10008.5.1.4.1.1.88.33	Yes	Yes
Comprehensive 3D SR Storage	1.2.840.10008.5.1.4.1.1.88.34	No	No
Extensible SR Storage	1.2.840.10008.5.1.4.1.1.88.35	No	No
Procedure Log Storage	1.2.840.10008.5.1.4.1.1.88.40	Yes	Yes
Mammography CAD SR Storage	1.2.840.10008.5.1.4.1.1.88.50	Yes	Yes
Key Object Selection Document Storage	1.2.840.10008.5.1.4.1.1.88.59	Yes	Yes
Chest CAD SR Storage	1.2.840.10008.5.1.4.1.1.88.65	Yes	Yes
X-Ray Radiation Dose SR Storage	1.2.840.10008.5.1.4.1.1.88.67	Yes	Yes
Radiopharmaceutical Radiation Dose SR Storage	1.2.840.10008.5.1.4.1.1.88.68	No	Yes
Colon CAD SR Storage	1.2.840.10008.5.1.4.1.1.88.69	Yes	Yes
Implantation Plan SR Document Storage	1.2.840.10008.5.1.4.1.1.88.70	Yes	Yes
Acquisition Context SR Storage	1.2.840.10008.5.1.4.1.1.88.71	Yes	Yes
Simplified Adult Echo SR Storage	1.2.840.10008.5.1.4.1.1.88.72	No	Yes
Patient Radiation Dose SR Storage	1.2.840.10008.5.1.4.1.1.88.73	No	Yes
Planned Imaging Agent Administration SR Storage	1.2.840.10008.5.1.4.1.1.88.74	No	Yes
Performed Imaging Agent Administration SR Storage	1.2.840.10008.5.1.4.1.1.88.75	No	Yes
Content Assessment Results Storage	1.2.840.10008.5.1.4.1.1.90.1	No	Yes

SOP Class Name	SOP Class UID	SCU	SCP
Encapsulated PDF Storage	1.2.840.10008.5.1.4.1.1.104.1	Yes	Yes
Encapsulated CDA Storage	1.2.840.10008.5.1.4.1.1.104.2	Yes	Yes
Encapsulated STL Storage	1.2.840.10008.5.1.4.1.1.104.3	No	Yes
Positron Emission Tomography Image Storage	1.2.840.10008.5.1.4.1.1.128	Yes	Yes
Legacy Converted Enhanced PET Image Storage	1.2.840.10008.5.1.4.1.1.128.1	No	Yes
Standalone PET Curve Storage RETIRED	1.2.840.10008.5.1.4.1.1.129	No	Yes
Enhanced PET Image Storage	1.2.840.10008.5.1.4.1.1.130	Yes	Yes
Basic Structured Display Storage	1.2.840.10008.5.1.4.1.1.131	Yes	Yes
CT Defined Procedure Protocol Storage	1.2.840.10008.5.1.4.1.1.200.1	No	Yes
CT Performed Procedure Protocol Storage	1.2.840.10008.5.1.4.1.1.200.2	No	Yes
Protocol Approval Storage	1.2.840.10008.5.1.4.1.1.200.3	No	Yes
RT Image Storage	1.2.840.10008.5.1.4.1.1.481.1	Yes	Yes
RT Dose Storage	1.2.840.10008.5.1.4.1.1.481.2	Yes	Yes
RT Structure Set Storage	1.2.840.10008.5.1.4.1.1.481.3	Yes	Yes
RT Beams Treatment Record Storage	1.2.840.10008.5.1.4.1.1.481.4	Yes	Yes
RT Plan Storage	1.2.840.10008.5.1.4.1.1.481.5	Yes	Yes
RT Brachy Treatment Record Storage	1.2.840.10008.5.1.4.1.1.481.6	Yes	Yes
RT Treatment Summary Record Storage	1.2.840.10008.5.1.4.1.1.481.7	Yes	Yes
RT Ion Plan Storage	1.2.840.10008.5.1.4.1.1.481.8	Yes	Yes
RT Ion Beams Treatment Record Storage	1.2.840.10008.5.1.4.1.1.481.9	Yes	Yes
RT Physician Intent Storage	1.2.840.10008.5.1.4.1.1.481.10	No	Yes
RT Segment Annotation Storage	1.2.840.10008.5.1.4.1.1.481.11	No	Yes
RT Radiation Set Storage	1.2.840.10008.5.1.4.1.1.481.12	No	Yes
CArm Photon Electron Radiation Storage	1.2.840.10008.5.1.4.1.1.481.13	No	Yes
RT Beams Delivery Instruction Storage	1.2.840.10008.5.1.4.34.7	No	Yes
RT Brachy Application Setup Delivery Instruction Storage	1.2.840.10008.5.1.4.34.10	No	Yes

SOP Class Name	SOP Class UID	SCU	SCP
Hanging Protocol Storage	1.2.840.10008.5.1.4.38.1	No	Yes
Generic Implant Template Storage	1.2.840.10008.5.1.4.43.1	Yes	Yes
Implant Assembly Template Storage	1.2.840.10008.5.1.4.44.1	Yes	Yes
Implant Template Group Storage	1.2.840.10008.5.1.4.45.1	Yes	Yes

INOBITEC DICOM Server (PACS) Store Service Application Entity for C-FIND, C-GET, C-MOVE provides Standard Conformance to the following SOP Classes:

SOP Class Name	SOP Class UID	SCU	SCP
Verification SOP Class	1.2.840.10008.1.1	Yes	Yes
Patient Root Q/R Information Model – FIND	1.2.840.10008.5.1.4.1.2.1.1	No	Yes
Study Root Q/R Information Model - FIND	1.2.840.10008.5.1.4.1.2.2.1	No	Yes
Study Root Q/R Information Model - MOVE	1.2.840.10008.5.1.4.1.2.2.2	No	Yes
Study Root Q/R Information Model – GET	1.2.840.10008.5.1.4.1.2.2.3	No	Yes
Stored Print Storage	1.2.840.10008.5.1.1.27	Yes	No
Hardcopy Grayscale Image Storage	1.2.840.10008.5.1.1.29	Yes	No
Hardcopy Color Image Storage	1.2.840.10008.5.1.1.30	Yes	No
Computed Radiography Image Storage	1.2.840.10008.5.1.4.1.1.1	Yes	No
Digital X-Ray Image Storage For Presentation	1.2.840.10008.5.1.4.1.1.1	Yes	No
Digital X Ray Image Storage For Processing	1.2.840.10008.5.1.4.1.1.1.1	Yes	No
Digital Mammography X-Ray Image Storage For Presentation	1.2.840.10008.5.1.4.1.1.2	Yes	No
Digital Mammography X-Ray Image Storage For Processing	1.2.840.10008.5.1.4.1.1.2.1	Yes	No
Digital Intra Oral X-Ray Image Storage For Presentation	1.2.840.10008.5.1.4.1.1.3	Yes	No
Digital Intra Oral X-Ray Image Storage For Processing	1.2.840.10008.5.1.4.1.1.3.1	Yes	No
CT Image Storage	1.2.840.10008.5.1.4.1.1.2	Yes	No
Enhanced CT Image Storage	1.2.840.10008.5.1.4.1.1.2.1	Yes	No

SOP Class Name	SOP Class UID	SCU	SCP
Legacy Converted Enhanced CT Image Storage	1.2.840.10008.5.1.4.1.1.2.2	No	No
Ultrasound Multiframe Image Storage RETIRED	1.2.840.10008.5.1.4.1.1.3	Yes	No
Ultrasound Multiframe Image Storage	1.2.840.10008.5.1.4.1.1.3.1	Yes	No
MR Image Storage	1.2.840.10008.5.1.4.1.1.4	Yes	No
Enhanced MR Image Storage	1.2.840.10008.5.1.4.1.1.4.1	Yes	No
MR Spectroscopy Storage	1.2.840.10008.5.1.4.1.1.4.2	Yes	No
Enhanced MR Color Image Storage	1.2.840.10008.5.1.4.1.1.4.3	Yes	No
Legacy Converted Enhanced MR Image Storage	1.2.840.10008.5.1.4.1.1.4.4	Yes	No
Nuclear Medicine Image Storage RETIRED	1.2.840.10008.5.1.4.1.1.5	Yes	No
Ultrasound Image Storage RETIRED	1.2.840.10008.5.1.4.1.1.6	Yes	No
Ultrasound Image Storage	1.2.840.10008.5.1.4.1.1.6.1	Yes	No
Enhanced US Volume Storage	1.2.840.10008.5.1.4.1.1.6.2	Yes	No
Secondary Capture Image Storage	1.2.840.10008.5.1.4.1.1.7	Yes	No
Multiframe Single Bit Secondary Capture Image Storage	1.2.840.10008.5.1.4.1.1.7.1	Yes	No
Multiframe Grayscale Byte Secondary Capture Image Storage	1.2.840.10008.5.1.4.1.1.7.2	Yes	No
Multiframe Grayscale Word Secondary Capture Image Storage	1.2.840.10008.5.1.4.1.1.7.3	Yes	No
Multiframe True Color Secondary Capture Image Storage	1.2.840.10008.5.1.4.1.1.7.4	Yes	No
Standalone Overlay Storage RETIRED	1.2.840.10008.5.1.4.1.1.8	Yes	No
Standalone Curve Storage RETIRED	1.2.840.10008.5.1.4.1.1.9	Yes	No
Twelve Lead ECG Waveform Storage	1.2.840.10008.5.1.4.1.1.9.1.1	Yes	No
General ECG Waveform Storage	1.2.840.10008.5.1.4.1.1.9.1.2	Yes	No
Ambulatory ECG Waveform Storage	1.2.840.10008.5.1.4.1.1.9.1.3	Yes	No
Hemodynamic Waveform Storage	1.2.840.10008.5.1.4.1.1.9.2.1	Yes	No
Cardiac Electrophysiology Waveform Storage	1.2.840.10008.5.1.4.1.1.9.3.1	Yes	No

SOP Class Name	SOP Class UID	SCU	SCP
Basic Voice Audio Waveform Storage	1.2.840.10008.5.1.4.1.1.9.4.1	Yes	No
General Audio Waveform Storage	1.2.840.10008.5.1.4.1.1.9.4.2	Yes	No
Arterial Pulse Waveform Storage	1.2.840.10008.5.1.4.1.1.9.5.1	Yes	No
Respiratory Waveform Storage	1.2.840.10008.5.1.4.1.1.9.6.1	Yes	No
Standalone Modality LUT Storage RETIRED	1.2.840.10008.5.1.4.1.1.10	Yes	No
Standalone VOI LUT Storage RETIRED	1.2.840.10008.5.1.4.1.1.11	Yes	No
Grayscale Softcopy Presentation State Storage	1.2.840.10008.5.1.4.1.1.11.1	Yes	No
Color Softcopy Presentation State Storage	1.2.840.10008.5.1.4.1.1.11.2	Yes	No
Pseudo Color Softcopy Presentation State Storage	1.2.840.10008.5.1.4.1.1.11.3	Yes	No
Blending Softcopy Presentation State Storage	1.2.840.10008.5.1.4.1.1.11.4	Yes	No
XA XRF Grayscale Softcopy Presentation State Storage	1.2.840.10008.5.1.4.1.1.11.5	Yes	No
Grayscale Planar MPR Volumetric Presentation State Storage	1.2.840.10008.5.1.4.1.1.11.6	No	No
Compositing Planar MPR Volumetric Presentation State Storage	1.2.840.10008.5.1.4.1.1.11.7	No	No
Advanced Blending Presentation State Storage	1.2.840.10008.5.1.4.1.1.11.8	No	No
Volume Rendering Volumetric Presentation State Storage	1.2.840.10008.5.1.4.1.1.11.9	No	No
Segmented Volume Rendering Volumetric Presentation State Storage	1.2.840.10008.5.1.4.1.1.11.10	No	No
Multiple Volume Rendering Volumetric Presentation State Storage	1.2.840.10008.5.1.4.1.1.11.11	No	No
X-Ray Angiographic Image Storage	1.2.840.10008.5.1.4.1.1.12.1	Yes	No
Enhanced XA Image Storage	1.2.840.10008.5.1.4.1.1.12.1.1	Yes	No
X-Ray Radiofluoroscopic Image Storage	1.2.840.10008.5.1.4.1.1.12.2	Yes	No
Enhanced XRF Image Storage	1.2.840.10008.5.1.4.1.1.12.2.1	Yes	No
X-Ray Angiographic Bi Plane Image Storage RETIRED	1.2.840.10008.5.1.4.1.1.12.3	Yes	No

X-Ray 3D Angiographic Image Storage12.840.10008.5.1.41.11.31.1YesNoX-Ray 3D Craniofacial Image Storage12.840.10008.5.1.41.11.31.2YesNoBreast Tomosynthesis Image Storage12.840.10008.5.1.41.11.31.3YesNoBreast Projection X-Ray Image Storage12.840.10008.5.1.41.11.31.4NoNoBreast Projection X-Ray Image Storage12.840.10008.5.1.41.11.31.5NoNoBreast Projection X-Ray Image Storage12.840.10008.5.1.41.11.31.5NoNoIntravascular Optical Coherence12.840.10008.5.1.41.11.41.1NoNoIntravascular Optical Coherence12.840.10008.5.1.41.11.41.NoNoProcessing12.840.10008.5.1.41.11.42NoNoNuclear Medicine Image Storage For12.840.10008.5.1.41.11.42YesNoProcessing12.840.10008.5.1.41.1.66YesNoNuclear Medicine Image Storage12.840.10008.5.1.41.1.66YesNoSpatial Registration Storage12.840.10008.5.1.41.1.66YesNoSpatial Registration Storage12.840.10008.5.1.41.1.66YesNoSurface Segmentation Storage12.840.10008.5.1.41.1.66.3YesNoSurface Segmentation Storage12.840.10008.5.1.41.1.66.4YesNoSurface Segmentation Storage12.840.10008.5.1.41.1.66.5YesNoSurface Segmentation Storage12.840.10008.5.1.41.1.66.4YesNoSurface Segmentation Storage12.840.10008.5.1.41.1.66.5YesNoSurface Sean Mesh Storage12.8	SOP Class Name	SOP Class UID	SCU	SCP
Breast Tomosynthesis Image Storage1.2.840.10008.5.1.41.11.31.3YesNoBreast Projection X-Ray Image Storage For Presentation1.2.840.10008.5.1.41.11.31.4NoNoBreast Projection X-Ray Image Storage For Processing1.2.840.10008.5.1.41.11.31.5NoNoBreast Projection X-Ray Image Storage For Processing1.2.840.10008.5.1.41.11.31.5NoNoIntravascular Optical Coherence Tomography Image Storage For Presentation1.2.840.10008.5.1.41.11.41.NoNoIntravascular Optical Coherence Tomography Image Storage For Processing1.2.840.10008.5.1.41.11.42NoNoNuclear Medicine Image Storage1.2.840.10008.5.1.41.11.20YesNoParametric Map Storage1.2.840.10008.5.1.41.1.20YesNoRaw Data Storage1.2.840.10008.5.1.41.1.66YesNoSpatial Registration Storage1.2.840.10008.5.1.41.1.66YesNoSurface Segmentation Storage1.2.840.10008.5.1.41.1.66.1YesNoSurface Segmentation Storage1.2.840.10008.5.1.41.1.66.2YesNoSurface Segmentation Storage1.2.840.10008.5.1.41.1.66.4YesNoSurface Segmentation Storage1.2.840.10008.5.1.41.1.66.4YesNoSurface Segmentation Storage1.2.840.10008.5.1.41.1.66.4YesNoSurface Segmentation Storage1.2.840.10008.5.1.41.1.66.4YesNoSurface Segmentation Storage1.2.840.10008.5.1.41.1.66.5YesNoSurface Segmentation Storage1.2.840.10008.5.1.41.1.66.4Y	X-Ray 3D Angiographic Image Storage	1.2.840.10008.5.1.4.1.13.1.1	Yes	No
Breast Projection X-Ray Image Storage For Presentation12.840.10008.5.1.4.11.13.1.4NoNoBreast Projection X-Ray Image Storage For Processing1.2.840.10008.5.1.4.1.1.13.1.5NoNoBreast Projection X-Ray Image Storage For Processing1.2.840.10008.5.1.4.1.1.13.1.5NoNoIntravascular Optical Coherence Tomography Image Storage For Presentation1.2.840.10008.5.1.4.1.1.14.1NoNoIntravascular Optical Coherence Tomography Image Storage For Processing1.2.840.10008.5.1.4.1.1.14.2NoNoNuclear Medicine Image Storage1.2.840.10008.5.1.4.1.1.20YesNoParametric Map Storage1.2.840.10008.5.1.4.1.1.30YesNoRaw Data Storage1.2.840.10008.5.1.4.1.1.66YesNoSpatial Registration Storage1.2.840.10008.5.1.4.1.1.66.1YesNoSpatial Fiducials Storage1.2.840.10008.5.1.4.1.1.66.2YesNoSegmentation Storage1.2.840.10008.5.1.4.1.1.66.3YesNoSurface Segmentation Storage1.2.840.10008.5.1.4.1.1.66.3YesNoSurface Scan Mesh Storage1.2.840.10008.5.1.4.1.1.66.5YesNoSurface Scan Point Cloud Storage1.2.840.10008.5.1.4.1.1.66.4YesNoSurface Scan Point Cloud Storage1.2.840.10008.5.1.4.1.1.67YesNoSurface Scan Mesh Storage1.2.840.10008.5.1.4.1.1.68.2NoNoSurface Scan Point Cloud Storage1.2.840.10008.5.1.4.1.1.77.1YesNoVL Endoscopic Image Storage1.2.840.10008.5.1.4.1.1.77.1	X-Ray 3D Craniofacial Image Storage	1.2.840.10008.5.1.4.1.131.2	Yes	No
For Presentation1.2.840.10008.5.1.4.11.13.1.4NoNoBreast Projection X-Ray Image Storage For Processing1.2.840.10008.5.1.4.11.13.1.5NoNoIntravascular Optical Coherence Tomography Image Storage For Presentation1.2.840.10008.5.1.4.11.14.1NoNoIntravascular Optical Coherence Tomography Image Storage For Processing1.2.840.10008.5.1.4.11.14.2NoNoNuclear Medicine Image Storage1.2.840.10008.5.1.4.11.14.2NoNoProcessing1.2.840.10008.5.1.4.11.20YesNoNuclear Medicine Image Storage1.2.840.10008.5.1.4.11.20YesNoParametric Map Storage1.2.840.10008.5.1.4.11.30YesNoRaw Data Storage1.2.840.10008.5.1.4.11.66YesNoSpatial Registration Storage1.2.840.10008.5.1.4.11.66.1YesNoSpatial Fiducials Storage1.2.840.10008.5.1.4.11.66.2YesNoSurface Segmentation Storage1.2.840.10008.5.1.4.11.66.3YesNoSurface Segmentation Storage1.2.840.10008.5.1.4.11.66.4YesNoSurface Scan Mesh Storage1.2.840.10008.5.1.4.11.66.5YesNoSurface Scan Mesh Storage1.2.840.10008.5.1.4.11.66.5NoNoSurface Scan Mesh Storage1.2.840.10008.5.1.4.11.77.1YesNoSurface Scan Point Cloud Storage1.2.840.10008.5.1.4.11.77.1YesNoVL Image Storage RETIRED1.2.840.10008.5.1.4.11.77.1YesNoVideo Endoscopic Image Storage1.2.840.10008.5.1.4.11.77.1.1<	Breast Tomosynthesis Image Storage	1.2.840.10008.5.1.4.1.1.3.1.3	Yes	No
For Processing1.2.840.10008.5.1.4.11.13.1.5NoNoIntravascular Optical Coherence Tomography Image Storage For Presentation1.2.840.10008.5.1.4.11.14.1NoNoIntravascular Optical Coherence Tomography Image Storage For Processing1.2.840.10008.5.1.4.11.14.2NoNoNuclear Medicine Image Storage1.2.840.10008.5.1.4.11.14.2YesNoParametric Map Storage1.2.840.10008.5.1.4.11.20YesNoRaw Data Storage1.2.840.10008.5.1.4.11.30YesNoSpatial Registration Storage1.2.840.10008.5.1.4.11.66.1YesNoSpatial Registration Storage1.2.840.10008.5.1.4.11.66.1YesNoSegmentation Storage1.2.840.10008.5.1.4.11.66.1YesNoSurface Segmentation Storage1.2.840.10008.5.1.4.11.66.2YesNoSurface Segmentation Storage1.2.840.10008.5.1.4.11.66.4YesNoSurface Segmentation Storage1.2.840.10008.5.1.4.11.66.4YesNoSurface Segmentation Storage1.2.840.10008.5.1.4.11.66.5YesNoSurface Segmentation Storage1.2.840.10008.5.1.4.11.66.4NoNoSurface Segmentation Storage1.2.840.10008.5.1.4.11.66.4NoNoSurface Segmentation Storage1.2.840.10008.5.1.4.11.66.7YesNoSurface Scan Mesh Storage1.2.840.10008.5.1.4.11.67.1YesNoVL Image Storage RETIRED1.2.840.10008.5.1.4.11.77.1YesNoVL Endoscopic Image Storage1.2.840.10008.5.1.4.11.77.1.1YesNo		1.2.840.10008.5.1.4.1.1.13.1.4	No	No
Tomography Image Storage For Presentation1.2.840.10008.5.1.41.11.4.1 NoNoNoIntravascular Optical Coherence Tomography Image Storage For Processing1.2.840.10008.5.1.41.11.4.2 NoNoNoNuclear Medicine Image Storage1.2.840.10008.5.1.41.1.20YesNoParametric Map Storage1.2.840.10008.5.1.41.1.30YesNoRaw Data Storage1.2.840.10008.5.1.41.1.66YesNoSpatial Registration Storage1.2.840.10008.5.1.41.1.66.1YesNoSpatial Fiducials Storage1.2.840.10008.5.1.41.1.66.2YesNoSegmentation Storage1.2.840.10008.5.1.41.1.66.2YesNoSegmentation Storage1.2.840.10008.5.1.41.1.66.3YesNoSurface Segmentation Storage1.2.840.10008.5.1.41.1.66.4YesNoSurface Segmentation Storage1.2.840.10008.5.1.41.1.66.5YesNoSurface Segmentation Storage1.2.840.10008.5.1.41.1.66.6NoNoSurface Scan Mesh Storage1.2.840.10008.5.1.41.1.66.6NoNoSurface Scan Point Cloud Storage1.2.840.10008.5.1.41.1.67.1YesNoVL Image Storage RETIRED1.2.840.10008.5.1.41.1.77.1YesNoVL Endoscopic Image Storage1.2.840.10008.5.1.41.1.77.1YesNoVideo Microscopic Image Storage1.2.840.10008.5.1.41.1.77.1.2YesNoVL Microscopic Image Storage1.2.840.10008.5.1.41.1.77.1.2YesNoVL Microscopic Image Storage1.2.840.10008.5.1.41.1.77.1.2YesNo<		1.2.840.10008.5.1.4.1.1.13.1.5	No	No
Tomography Image Storage For Processing1.2.840.10008.5.1.4.11.14.2NoNoNuclear Medicine Image Storage1.2.840.10008.5.1.4.11.20YesNoParametric Map Storage1.2.840.10008.5.1.4.11.30YesNoRaw Data Storage1.2.840.10008.5.1.4.11.66.1YesNoSpatial Registration Storage1.2.840.10008.5.1.4.11.66.1YesNoSpatial Fiducials Storage1.2.840.10008.5.1.4.11.66.2YesNoDeformable Spatial Registration Storage1.2.840.10008.5.1.4.11.66.3YesNoSegmentation Storage1.2.840.10008.5.1.4.11.66.4YesNoSurface Segmentation Storage1.2.840.10008.5.1.4.11.66.4YesNoSurface Segmentation Storage1.2.840.10008.5.1.4.11.66.5YesNoSurface Segmentation Storage1.2.840.10008.5.1.4.11.66.6NoNoSurface Scan Mesh Storage1.2.840.10008.5.1.4.11.66.4NoNoSurface Scan Mesh Storage1.2.840.10008.5.1.4.11.66.5YesNoSurface Scan Point Cloud Storage1.2.840.10008.5.1.4.11.68.1NoNoVL Image Storage RETIRED1.2.840.10008.5.1.4.11.77.1YesNoVL Endoscopic Image Storage1.2.840.10008.5.1.4.11.77.1YesNoVIdeo Microscopic Image Storage1.2.840.10008.5.1.4.11.77.1.1YesNoVL Microscopic Image Storage1.2.840.10008.5.1.4.11.77.1.2YesNoVI deo Microscopic Image Storage1.2.840.10008.5.1.4.11.77.1.2YesNoVideo Microscopic Image Storage <t< td=""><td>Tomography Image Storage For</td><td>1.2.840.10008.5.1.4.1.1.14.1</td><td>No</td><td>No</td></t<>	Tomography Image Storage For	1.2.840.10008.5.1.4.1.1.14.1	No	No
Parametric Map Storage1.2.840,10008.5.1.4.11.30YesNoRaw Data Storage1.2.840,10008.5.1.4.11.66YesNoSpatial Registration Storage1.2.840,10008.5.1.4.11.66.1YesNoSpatial Fiducials Storage1.2.840,10008.5.1.4.11.66.2YesNoDeformable Spatial Registration Storage1.2.840,10008.5.1.4.11.66.3YesNoSegmentation Storage1.2.840,10008.5.1.4.11.66.3YesNoSurface Segmentation Storage1.2.840,10008.5.1.4.11.66.4YesNoSurface Segmentation Storage1.2.840,10008.5.1.4.11.66.5YesNoTractography Results Storage1.2.840,10008.5.1.4.11.66.6NoNoReal World Value Mapping Storage1.2.840,10008.5.1.4.11.67YesNoSurface Scan Mesh Storage1.2.840,10008.5.1.4.11.68.1NoNoSurface Scan Point Cloud Storage1.2.840,10008.5.1.4.11.68.2NoNoVL Image Storage RETIRED1.2.840,10008.5.1.4.11.77.1YesNoVL Endoscopic Image Storage1.2.840,10008.5.1.4.11.77.1YesNoVideo Endoscopic Image Storage1.2.840,10008.5.1.4.11.77.1.1YesNoVL Microscopic Image Storage1.2.840,10008.5.1.4.11.77.1.2YesNoVL Silde Coordinates Microscopic Image1.2.840,10008.5.1.4.11.77.1.3YesNo	Tomography Image Storage For	1.2.840.10008.5.1.4.1.1.14.2	No	No
Raw Data Storage1.2.840.10008.5.1.4.11.66YesNoSpatial Registration Storage1.2.840.10008.5.1.4.11.66.1YesNoSpatial Fiducials Storage1.2.840.10008.5.1.4.11.66.2YesNoDeformable Spatial Registration Storage1.2.840.10008.5.1.4.11.66.3YesNoSegmentation Storage1.2.840.10008.5.1.4.11.66.3YesNoSurface Segmentation Storage1.2.840.10008.5.1.4.11.66.4YesNoSurface Segmentation Storage1.2.840.10008.5.1.4.11.66.5YesNoTractography Results Storage1.2.840.10008.5.1.4.11.66.6NoNoReal World Value Mapping Storage1.2.840.10008.5.1.4.11.67YesNoSurface Scan Mesh Storage1.2.840.10008.5.1.4.11.68.1NoNoSurface Scan Point Cloud Storage1.2.840.10008.5.1.4.11.68.2NoNoVL Image Storage RETIRED1.2.840.10008.5.1.4.11.77.1YesNoVL Endoscopic Image Storage1.2.840.10008.5.1.4.11.77.1YesNoVideo Endoscopic Image Storage1.2.840.10008.5.1.4.11.77.1.2YesNoVideo Microscopic Image Storage1.2.840.10008.5.1.4.11.77.1.2YesNoVL Silde Coordinates Microscopic Image1.2.840.10008.5.1.4.11.77.1.3YesNo	Nuclear Medicine Image Storage	1.2.840.10008.5.1.4.1.1.20	Yes	No
Spatial Registration Storage1.2.840.10008.5.1.4.1.1.66.1YesNoSpatial Fiducials Storage1.2.840.10008.5.1.4.1.1.66.2YesNoDeformable Spatial Registration Storage1.2.840.10008.5.1.4.1.1.66.3YesNoSegmentation Storage1.2.840.10008.5.1.4.1.1.66.3YesNoSurface Segmentation Storage1.2.840.10008.5.1.4.1.1.66.4YesNoSurface Segmentation Storage1.2.840.10008.5.1.4.1.1.66.5YesNoTractography Results Storage1.2.840.10008.5.1.4.1.1.66.6NoNoReal World Value Mapping Storage1.2.840.10008.5.1.4.1.1.67YesNoSurface Scan Mesh Storage1.2.840.10008.5.1.4.1.1.68.1NoNoSurface Scan Point Cloud Storage1.2.840.10008.5.1.4.1.1.68.2NoNoVL Image Storage RETIRED1.2.840.10008.5.1.4.1.1.77.1YesNoVL Endoscopic Image Storage1.2.840.10008.5.1.4.1.1.77.1YesNoVideo Endoscopic Image Storage1.2.840.10008.5.1.4.1.1.77.1.2YesNoVL Microscopic Image Storage1.2.840.10008.5.1.4.1.1.77.1.2YesNoVL Slide Coordinates Microscopic Image1.2.840.10008.5.1.4.1.1.77.1.3YesNo	Parametric Map Storage	1.2.840.10008.5.1.4.1.1.30	Yes	No
Spatial Fiducials Storage1.2.840.10008.5.1.4.11.66.2YesNoDeformable Spatial Registration Storage1.2.840.10008.5.1.4.11.66.3YesNoSegmentation Storage1.2.840.10008.5.1.4.11.66.4YesNoSurface Segmentation Storage1.2.840.10008.5.1.4.11.66.5YesNoTractography Results Storage1.2.840.10008.5.1.4.11.66.6NoNoReal World Value Mapping Storage1.2.840.10008.5.1.4.11.66.6NoNoSurface Scan Mesh Storage1.2.840.10008.5.1.4.11.68.1NoNoSurface Scan Point Cloud Storage1.2.840.10008.5.1.4.11.68.2NoNoVL Image Storage RETIRED1.2.840.10008.5.1.4.11.77.1YesNoVideo Endoscopic Image Storage1.2.840.10008.5.1.4.11.77.1.2YesNoVL Microscopic Image Storage1.2.840.10008.5.1.4.11.77.1.2YesNoVL Slide Coordinates Microscopic Image1.2.840.10008.5.1.4.11.77.1.3YesNo	Raw Data Storage	1.2.840.10008.5.1.4.1.1.66	Yes	No
Deformable Spatial Registration Storage1.2.840.10008.5.1.4.11.66.3YesNoSegmentation Storage1.2.840.10008.5.1.4.11.66.4YesNoSurface Segmentation Storage1.2.840.10008.5.1.4.11.66.5YesNoTractography Results Storage1.2.840.10008.5.1.4.11.66.6NoNoReal World Value Mapping Storage1.2.840.10008.5.1.4.11.66.6NoNoSurface Scan Mesh Storage1.2.840.10008.5.1.4.11.67YesNoSurface Scan Point Cloud Storage1.2.840.10008.5.1.4.11.68.1NoNoVL Image Storage RETIRED1.2.840.10008.5.1.4.11.68.2NoNoVL Endoscopic Image Storage1.2.840.10008.5.1.4.11.77.1YesNoVideo Endoscopic Image Storage1.2.840.10008.5.1.4.11.77.1.1YesNoVL Microscopic Image Storage1.2.840.10008.5.1.4.11.77.1.2YesNoVL Slide Coordinates Microscopic Image1.2.840.10008.5.1.4.11.77.1.3YesNo	Spatial Registration Storage	1.2.840.10008.5.1.4.1.1.66.1	Yes	No
Segmentation Storage1.2.840.10008.5.1.4.1.1.66.4YesNoSurface Segmentation Storage1.2.840.10008.5.1.4.1.1.66.5YesNoTractography Results Storage1.2.840.10008.5.1.4.1.1.66.6NoNoReal World Value Mapping Storage1.2.840.10008.5.1.4.1.1.67YesNoSurface Scan Mesh Storage1.2.840.10008.5.1.4.1.1.68.1NoNoSurface Scan Point Cloud Storage1.2.840.10008.5.1.4.1.1.68.1NoNoVL Image Storage RETIRED1.2.840.10008.5.1.4.1.1.77.1YesNoVL Endoscopic Image Storage1.2.840.10008.5.1.4.1.1.77.1.1YesNoVideo Endoscopic Image Storage1.2.840.10008.5.1.4.1.1.77.1.2YesNoVL Microscopic Image Storage1.2.840.10008.5.1.4.1.1.77.1.2YesNoVL Slide Coordinates Microscopic Image1.2.840.10008.5.1.4.1.1.77.1.3YesNo	Spatial Fiducials Storage	1.2.840.10008.5.1.4.1.1.66.2	Yes	No
Surface Segmentation Storage1.2.840.10008.5.1.4.11.66.5YesNoTractography Results Storage1.2.840.10008.5.1.4.11.66.6NoNoReal World Value Mapping Storage1.2.840.10008.5.1.4.11.67YesNoSurface Scan Mesh Storage1.2.840.10008.5.1.4.11.68.1NoNoSurface Scan Point Cloud Storage1.2.840.10008.5.1.4.11.68.2NoNoVL Image Storage RETIRED1.2.840.10008.5.1.4.11.77.1YesNoVL Endoscopic Image Storage1.2.840.10008.5.1.4.11.77.1.1YesNoVideo Endoscopic Image Storage1.2.840.10008.5.1.4.11.77.1.2YesNoVL Slide Coordinates Microscopic Image1.2.840.10008.5.1.4.11.77.1.3YesNo	Deformable Spatial Registration Storage	1.2.840.10008.5.1.4.1.1.66.3	Yes	No
Tractography Results Storage1.2.840.10008.5.1.4.1.1.66.6NoNoReal World Value Mapping Storage1.2.840.10008.5.1.4.1.1.67YesNoSurface Scan Mesh Storage1.2.840.10008.5.1.4.1.1.68.1NoNoSurface Scan Point Cloud Storage1.2.840.10008.5.1.4.1.1.68.2NoNoVL Image Storage RETIRED1.2.840.10008.5.1.4.1.1.77.1YesNoVL Endoscopic Image Storage1.2.840.10008.5.1.4.1.1.77.1.1YesNoVideo Endoscopic Image Storage1.2.840.10008.5.1.4.1.1.77.1.2YesNoVL Microscopic Image Storage1.2.840.10008.5.1.4.1.1.77.1.2YesNoVL Slide Coordinates Microscopic Image1.2.840.10008.5.1.4.1.1.77.1.3YesNo	Segmentation Storage	1.2.840.10008.5.1.4.1.1.66.4	Yes	No
Real World Value Mapping Storage1.2.840.10008.5.1.4.11.67YesNoSurface Scan Mesh Storage1.2.840.10008.5.1.4.11.68.1NoNoSurface Scan Point Cloud Storage1.2.840.10008.5.1.4.11.68.2NoNoVL Image Storage RETIRED1.2.840.10008.5.1.4.11.77.1YesNoVL Endoscopic Image Storage1.2.840.10008.5.1.4.11.77.1YesNoVideo Endoscopic Image Storage1.2.840.10008.5.1.4.11.77.1.1YesNoVL Microscopic Image Storage1.2.840.10008.5.1.4.11.77.1.2YesNoVideo Microscopic Image Storage1.2.840.10008.5.1.4.11.77.1.2YesNoVL Slide Coordinates Microscopic Image1.2.840.10008.5.1.4.11.77.1.3YesNo	Surface Segmentation Storage	1.2.840.10008.5.1.4.1.1.66.5	Yes	No
Surface Scan Mesh Storage1.2.840.10008.5.1.4.1.1.68.1NoNoSurface Scan Point Cloud Storage1.2.840.10008.5.1.4.1.1.68.2NoNoVL Image Storage RETIRED1.2.840.10008.5.1.4.1.1.77.1YesNoVL Endoscopic Image Storage1.2.840.10008.5.1.4.1.1.77.1.1YesNoVideo Endoscopic Image Storage1.2.840.10008.5.1.4.1.1.77.1.1YesNoVL Microscopic Image Storage1.2.840.10008.5.1.4.1.1.77.1.2YesNoVL Microscopic Image Storage1.2.840.10008.5.1.4.1.1.77.1.2YesNoVideo Microscopic Image Storage1.2.840.10008.5.1.4.1.1.77.1.2.1YesNoVL Slide Coordinates Microscopic Image Storage1.2.840.10008.5.1.4.1.1.77.1.3YesNo	Tractography Results Storage	1.2.840.10008.5.1.4.1.1.66.6	No	No
Surface Scan Point Cloud Storage1.2.840.10008.5.1.4.1.1.68.2NoNoVL Image Storage RETIRED1.2.840.10008.5.1.4.1.1.77.1YesNoVL Endoscopic Image Storage1.2.840.10008.5.1.4.1.1.77.1.1YesNoVideo Endoscopic Image Storage1.2.840.10008.5.1.4.1.1.77.1.1YesNoVL Microscopic Image Storage1.2.840.10008.5.1.4.1.1.77.1.2YesNoVL Microscopic Image Storage1.2.840.10008.5.1.4.1.1.77.1.2YesNoVL Slide Coordinates Microscopic Image1.2.840.10008.5.1.4.1.1.77.1.3YesNo	Real World Value Mapping Storage	1.2.840.10008.5.1.4.1.1.67	Yes	No
VL Image Storage RETIRED1.2.840.10008.5.1.4.1.1.77.1YesNoVL Endoscopic Image Storage1.2.840.10008.5.1.4.1.1.77.1.1YesNoVideo Endoscopic Image Storage1.2.840.10008.5.1.4.1.1.77.1.1YesNoVL Microscopic Image Storage1.2.840.10008.5.1.4.1.1.77.1.2YesNoVideo Microscopic Image Storage1.2.840.10008.5.1.4.1.1.77.1.2.1YesNoVL Slide Coordinates Microscopic Image1.2.840.10008.5.1.4.1.1.77.1.3YesNo	Surface Scan Mesh Storage	1.2.840.10008.5.1.4.1.1.68.1	No	No
VL Endoscopic Image Storage1.2.840.10008.5.1.4.1.1.77.1.1YesNoVideo Endoscopic Image Storage1.2.840.10008.5.1.4.1.1.77.1.1YesNoVL Microscopic Image Storage1.2.840.10008.5.1.4.1.1.77.1.2YesNoVideo Microscopic Image Storage1.2.840.10008.5.1.4.1.1.77.1.2.1YesNoVL Slide Coordinates Microscopic Image1.2.840.10008.5.1.4.1.1.77.1.3YesNo	Surface Scan Point Cloud Storage	1.2.840.10008.5.1.4.1.1.68.2	No	No
Video Endoscopic Image Storage1.2.840.10008.5.1.4.1.1.77.1.1.1YesNoVL Microscopic Image Storage1.2.840.10008.5.1.4.1.1.77.1.2YesNoVideo Microscopic Image Storage1.2.840.10008.5.1.4.1.1.77.1.2.1YesNoVL Slide Coordinates Microscopic Image Storage1.2.840.10008.5.1.4.1.1.77.1.3YesNo	VL Image Storage RETIRED	1.2.840.10008.5.1.4.1.1.77.1	Yes	No
VL Microscopic Image Storage1.2.840.10008.5.1.4.1.1.77.1.2YesNoVideo Microscopic Image Storage1.2.840.10008.5.1.4.1.1.77.1.2.1YesNoVL Slide Coordinates Microscopic Image Storage1.2.840.10008.5.1.4.1.1.77.1.3YesNo	VL Endoscopic Image Storage	1.2.840.10008.5.1.4.1.1.77.1.1	Yes	No
Video Microscopic Image Storage1.2.840.10008.5.1.4.1.1.77.1.2.1YesNoVL Slide Coordinates Microscopic Image Storage1.2.840.10008.5.1.4.1.1.77.1.3YesNo	Video Endoscopic Image Storage	1.2.840.10008.5.1.4.1.1.77.1.1.1	Yes	No
VL Slide Coordinates Microscopic Image Storage 1.2.840.10008.5.1.4.1.77.1.3 Yes No	VL Microscopic Image Storage	1.2.840.10008.5.1.4.1.1.77.1.2	Yes	No
Storage 1.2.840.10008.5.1.4.1.1.77.1.3 Yes No	Video Microscopic Image Storage	1.2.840.10008.5.1.4.1.1.77.1.2.1	Yes	No
VL Photographic Image Storage 1.2.840.10008.5.1.4.1.1.77.1.4 Yes No		1.2.840.10008.5.1.4.1.1.77.1.3	Yes	No
	VL Photographic Image Storage	1.2.840.10008.5.1.4.1.1.77.1.4	Yes	No

SOP Class Name	SOP Class UID	SCU	SCP
Video Photographic Image Storage	1.2.840.10008.5.1.4.1.1.77.1.4.1	Yes	No
Ophthalmic Photography 8-Bit Image Storage	1.2.840.10008.5.1.4.1.1.77.1.5.1	Yes	No
Ophthalmic Photography 16-Bit Image Storage	1.2.840.10008.5.1.4.1.1.77.1.5.2	Yes	No
Stereometric Relationship Storage	1.2.840.10008.5.1.4.1.1.77.1.5.3	Yes	No
Ophthalmic Tomography Image Storage	1.2.840.10008.5.1.4.1.1.77.1.5.4	Yes	No
Wide Field Ophthalmic Photography Stereographic Projection Image Storage	1.2.840.10008.5.1.4.1.1.77.1.5.5	No	No
Wide Field Ophthalmic Photography 3D Coordinates Image Storage	1.2.840.10008.5.1.4.1.1.77.1.5.6	No	No
Ophthalmic Optical Coherence Tomography En Face Image Storage	1.2.840.10008.5.1.4.1.1.77.1.5.7	No	No
Ophthalmic Optical Coherence Tomography Bscan Volume Analysis Storage	1.2.840.10008.5.1.4.1.1.77.1.5.8	No	No
VL Whole Slide Microscopy Image Storage	1.2.840.10008.5.1.4.1.1.77.1.6	Yes	No
VL Multiframe Image Storage RETIRED	1.2.840.10008.5.1.4.1.1.77.2	No	No
Lensometry Measurements Storage	1.2.840.10008.5.1.4.1.1.78.1	Yes	No
Autorefraction Measurements Storage	1.2.840.10008.5.1.4.1.1.78.2	Yes	No
Keratometry Measurements Storage	1.2.840.10008.5.1.4.1.1.78.3	Yes	No
Subjective Refraction Measurements Storage	1.2.840.10008.5.1.4.1.1.78.4	Yes	No
Visual Acuity Measurements Storage	1.2.840.10008.5.1.4.1.1.78.5	Yes	No
Spectacle Prescription Report Storage	1.2.840.10008.5.1.4.1.1.78.6	Yes	No
Ophthalmic Axial Measurements Storage	1.2.840.10008.5.1.4.1.1.78.7	Yes	No
Intraocular Lens Calculations Storage	1.2.840.10008.5.1.4.1.1.78.8	Yes	No
Macular Grid Thickness And Volume Report Storage	1.2.840.10008.5.1.4.1.1.79.1	Yes	No
Ophthalmic Visual Field Static Perimetry Measurements Storage	1.2.840.10008.5.1.4.1.1.80.1	Yes	No
Ophthalmic Thickness Map Storage	1.2.840.10008.5.1.4.1.1.81.1	No	No

SOP Class Name	SOP Class UID	SCU	SCP
Corneal Topography Map Storage	1.2.840.10008.5.1.4.1.1.82.1	No	No
Basic Text SR Storage	1.2.840.10008.5.1.4.1.1.88.11	Yes	No
Enhanced SR Storage	1.2.840.10008.5.1.4.1.1.88.22	Yes	No
Comprehensive SR Storage	1.2.840.10008.5.1.4.1.1.88.33	Yes	No
Comprehensive 3D SR Storage	1.2.840.10008.5.1.4.1.1.88.34	No	No
Extensible SR Storage	1.2.840.10008.5.1.4.1.1.88.35	No	No
Procedure Log Storage	1.2.840.10008.5.1.4.1.1.88.40	Yes	No
Mammography CAD SR Storage	1.2.840.10008.5.1.4.1.1.88.50	Yes	No
Key Object Selection Document Storage	1.2.840.10008.5.1.4.1.1.88.59	Yes	No
Chest CAD SR Storage	1.2.840.10008.5.1.4.1.1.88.65	Yes	No
X-Ray Radiation Dose SR Storage	1.2.840.10008.5.1.4.1.1.88.67	Yes	No
Radiopharmaceutical Radiation Dose SR Storage	1.2.840.10008.5.1.4.1.1.88.68	No	No
Colon CAD SR Storage	1.2.840.10008.5.1.4.1.1.88.69	Yes	No
Implantation Plan SR Document Storage	1.2.840.10008.5.1.4.1.1.88.70	Yes	No
Acquisition Context SR Storage	1.2.840.10008.5.1.4.1.1.88.71	Yes	No
Simplified Adult Echo SR Storage	1.2.840.10008.5.1.4.1.1.88.72	No	No
Patient Radiation Dose SR Storage	1.2.840.10008.5.1.4.1.1.88.73	No	No
Planned Imaging Agent Administration SR Storage	1.2.840.10008.5.1.4.1.1.88.74	No	No
Performed Imaging Agent Administration SR Storage	1.2.840.10008.5.1.4.1.1.88.75	No	No
Content Assessment Results Storage	1.2.840.10008.5.1.4.1.1.90.1	No	No
Encapsulated PDF Storage	1.2.840.10008.5.1.4.1.1.104.1	Yes	No
Encapsulated CDA Storage	1.2.840.10008.5.1.4.1.1.104.2	Yes	No
Encapsulated STL Storage	1.2.840.10008.5.1.4.1.1.104.3	No	No
Positron Emission Tomography Image Storage	1.2.840.10008.5.1.4.1.1.128	Yes	No
Legacy Converted Enhanced PET Image Storage	1.2.840.10008.5.1.4.1.1.128.1	No	No
Standalone PET Curve Storage RETIRED	1.2.840.10008.5.1.4.1.1.129	No	No
Enhanced PET Image Storage	1.2.840.10008.5.1.4.1.1.130	Yes	No

SOP Class Name	SOP Class UID	SCU	SCP
Basic Structured Display Storage	1.2.840.10008.5.1.4.1.1.131	Yes	No
CT Defined Procedure Protocol Storage	1.2.840.10008.5.1.4.1.1.200.1	No	No
CT Performed Procedure Protocol Storage	1.2.840.10008.5.1.4.1.1.200.2	No	No
Protocol Approval Storage	1.2.840.10008.5.1.4.1.1.200.3	No	No
RT Image Storage	1.2.840.10008.5.1.4.1.1.481.1	Yes	No
RT Dose Storage	1.2.840.10008.5.1.4.1.1.481.2	Yes	No
RT Structure Set Storage	1.2.840.10008.5.1.4.1.1.481.3	Yes	No
RT Beams Treatment Record Storage	1.2.840.10008.5.1.4.1.1.481.4	Yes	No
RT Plan Storage	1.2.840.10008.5.1.4.1.1.481.5	Yes	No
RT Brachy Treatment Record Storage	1.2.840.10008.5.1.4.1.1.481.6	Yes	No
RT Treatment Summary Record Storage	1.2.840.10008.5.1.4.1.1.481.7	Yes	No
RT Ion Plan Storage	1.2.840.10008.5.1.4.1.1.481.8	Yes	No
RT Ion Beams Treatment Record Storage	1.2.840.10008.5.1.4.1.1.481.9	Yes	No
RT Physician Intent Storage	1.2.840.10008.5.1.4.1.1.481.10	No	No
RT Segment Annotation Storage	1.2.840.10008.5.1.4.1.1.481.11	No	No
RT Radiation Set Storage	1.2.840.10008.5.1.4.1.1.481.12	No	No
CArm Photon Electron Radiation Storage	1.2.840.10008.5.1.4.1.1.481.13	No	No
RT Beams Delivery Instruction Storage	1.2.840.10008.5.1.4.34.7	No	No
RT Brachy Application Setup Delivery Instruction Storage	1.2.840.10008.5.1.4.34.10	No	No
Hanging Protocol Storage	1.2.840.10008.5.1.4.38.1	No	No
Generic Implant Template Storage	1.2.840.10008.5.1.4.43.1	Yes	No
Implant Assembly Template Storage	1.2.840.10008.5.1.4.44.1	Yes	No
Implant Template Group Storage	1.2.840.10008.5.1.4.45.1	Yes	No

3.2.1.2 Association Establishment Policy

3.2.1.2.1 General

INOBITEC DICOM Server (PACS) Store Service AE can both accept and propose Association Requests. The INOBITEC DICOM Server (PACS) Store Service AE will accept Association Requests for the Verification, Storage, Storage Commitment Push Model and Query/Retrieve Services.

It will propose Associations for Verification and Storage Services. The DICOM standard application context name for DICOM 3.0 is always accepted and proposed:

3.2.1.3 Association Initiation Policy

3.2.1.3.1 Activity – Send Images requested by an External Peer AE

3.2.1.3.1.1 Description and Sequencing of Activities

INOBITEC DICOM Server (PACS) Store Service will initiate a new Association when a valid C-MOVE Request has been performed by an external Peer. The Store Service AE will send the Association Request to the specific C-MOVE destination, and upon successful negotiation of the required Presentation Context the image transfer is started. In all cases an attempt will be made to transmit all the indicated images in a single Association but this may not always be possible (for example, if requested image has different Transfer Syntaxes Store Service will create sub-accociation). The Association will be released when all the images have been sent.

If an error occurs during transmission over an open Association then the image transfer is halted. The Store Service AE will not attempt to independently retry the image export.

3.2.1.3.1.2 Proposed Presentation Contexts

INOBITEC DICOM Server (PACS) Store Service will propose Presentation Contexts as shown in the following table:

Abstract Syntax	Abstract Syntax		Transfer Syntax		Transfer Syntax		Ext.
Name	UID	Name List UID List			Neg.		
Verification SOP Class	1.2.840.10008. 1.1	Implicit VR Little Endian	1.2.840. 10008.1.2	SCP	None		
Stored Print Storage	1.2.840.10008. 5.1.1.27	Transfer Syntaxes for Non-Image Storage Services		SCP	None		
Hardcopy Grayscale Image Storage	1.2.840.10008. 5.1.1.29	Transfer Syntaxes for Non-Image Storage Services		SCP	None		
Hardcopy Color Image Storage	1.2.840.10008. 5.1.1.30	Transfer Syntaxes for Non-Image Storage Services		SCP	None		
Computed Radiography Image Storage	1.2.840.10008. 5.1.4.1.1.1	Transfer Syntaxes for Non-Image Storage Services		SCP	None		

Abstract Syntax		Transfer Syntax		Role	Ext.
Name	UID	Name List			Neg.
Digital X-Ray Image Storage For Presentation	1.2.840.10008. 5.1.4.1.1.1	for Non-In	Transfer Syntaxes for Non-Image Storage Services		None
Digital X Ray Image Storage For Processing	1.2.840.10008. 5.1.4.1.1.1.1	Transfer S for Non-In Storage S	nage	SCP	None
Digital Mammography X-Ray Image Storage For Presentation	1.2.840.10008. 5.1.4.1.1.2	Transfer S for Non-In Storage S	nage	SCP	None
Digital Mammography X-Ray Image Storage For Processing	1.2.840.10008. 5.1.4.1.1.2.1	Transfer S for Non-In Storage S	nage	SCP	None
Digital Intra Oral X-Ray Image Storage For Presentation	1.2.840.10008. 5.1.4.1.1.3	for Non-In	Transfer Syntaxes for Non-Image Storage Services		None
Digital Intra Oral X-Ray Image Storage For Processing	1.2.840.10008. 5.1.4.1.1.3.1	for Non-In	Transfer Syntaxes for Non-Image Storage Services		None
CT Image Storage	1.2.840.10008. 5.1.4.1.1.2	for Non-In	Transfer Syntaxes for Non-Image Storage Services		None
Enhanced CT Image Storage	1.2.840.10008. 5.1.4.1.1.2.1	for Non-In	Transfer Syntaxes for Non-Image Storage Services		None
Legacy Converted Enhanced CT Image Storage	1.2.840.10008. 5.1.4.1.1.2.2	for Non-In	Transfer Syntaxes for Non-Image Storage Services		None
Ultrasound Multiframe Image Storage RETIRED	1.2.840.10008. 5.1.4.1.1.3	for Non-In	Transfer Syntaxes for Non-Image Storage Services		None
Ultrasound Multiframe Image Storage	1.2.840.10008. 5.1.4.1.1.3.1	for Non-In	Transfer Syntaxes for Non-Image Storage Services		None
MR Image Storage	1.2.840.10008. 5.1.4.1.1.4	for Non-In	Transfer Syntaxes for Non-Image Storage Services		None

Abstract Syntax		Transfer Syntax		Role	Ext.
Name	UID	Name List	UID List		Neg.
Enhanced MR Image Storage	1.2.840.10008. 5.1.4.1.1.4.1	for Non-Ir	Transfer Syntaxes for Non-Image Storage Services		None
MR Spectroscopy Storage	1.2.840.10008. 5.1.4.1.1.4.2	Transfer S for Non-Ir Storage S	nage	SCP	None
Enhanced MR Color Image Storage	1.2.840.10008. 5.1.4.1.1.4.3	Transfer S for Non-Ir Storage S	nage	SCP	None
Legacy Converted Enhanced MR Image Storage	1.2.840.10008. 5.1.4.1.1.4.4	Transfer S for Non-Ir Storage S	nage	SCP	None
Nuclear Medicine Image Storage	1.2.840.10008. 5.1.4.1.1.5	for Non-Ir	Transfer Syntaxes for Non-Image Storage Services		None
Ultrasound Image Storage RETIRED	1.2.840.10008. 5.1.4.1.1.6	for Non-Ir	Transfer Syntaxes for Non-Image Storage Services		None
Ultrasound Image Storage	1.2.840.10008. 5.1.4.1.1.6.1	for Non-Ir	Transfer Syntaxes for Non-Image Storage Services		None
Enhanced US Volume Storage	1.2.840.10008. 5.1.4.1.1.6.2	for Non-Ir	Transfer Syntaxes for Non-Image Storage Services		None
Secondary Capture Image Storage	1.2.840.10008. 5.1.4.1.1.7	for Non-Ir	Transfer Syntaxes for Non-Image Storage Services		None
Multiframe Single Bit Secondary Capture Image Storage	1.2.840.10008. 5.1.4.1.1.7.1	Transfer Syntaxes for Non-Image Storage Services		SCP	None
Multiframe Grayscale Byte Secondary Capture Image Storage	1.2.840.10008. 5.1.4.1.1.7.2	Transfer Syntaxes for Non-Image Storage Services		SCP	None
Multiframe Grayscale Word Secondary Capture Image Storage	1.2.840.10008. 5.1.4.1.1.7.3	Transfer S for Non-Ir Storage S	nage	SCP	None

Abstract Syntax		Transfer S	Transfer Syntax Name List UID List		Ext.
Name	UID				Neg.
Multiframe True Color Secondary Capture Image Storage	1.2.840.10008. 5.1.4.1.1.7.4	for Non-Im	Transfer Syntaxes for Non-Image Storage Services		None
Standalone Overlay Storage	1.2.840.10008. 5.1.4.1.1.8	Transfer S for Non-In Storage S	nage	SCP	None
Standalone Curve Storage	1.2.840.10008. 5.1.4.1.1.9	Transfer S for Non-In Storage S	nage	SCP	None
Twelve Lead ECG Waveform Storage	1.2.840.10008. 5.1.4.1.1.9.1.1	Transfer S for Non-In Storage S	nage	SCP	None
General ECG Waveform Storage	1.2.840.10008. 5.1.4.1.1.9.1.2	for Non-In	Transfer Syntaxes for Non-Image Storage Services		None
Ambulatory ECG Waveform Storage	1.2.840.10008. 5.1.4.1.1.9.1.3	for Non-Im	Transfer Syntaxes for Non-Image Storage Services		None
Hemodynamic Waveform Storage	1.2.840.10008. 5.1.4.1.1.9.2.1	for Non-In	Transfer Syntaxes for Non-Image Storage Services		None
Cardiac Electrophysiology Waveform Storage	1.2.840.10008. 5.1.4.1.1.9.3.1	for Non-In	Transfer Syntaxes for Non-Image Storage Services		None
Basic Voice Audio Waveform Storage	1.2.840.10008. 5.1.4.1.1.9.4.1	for Non-In	Transfer Syntaxes for Non-Image Storage Services		None
General Audio Waveform Storage	1.2.840.10008. 5.1.4.1.1.9.4.2	for Non-In	Transfer Syntaxes for Non-Image Storage Services		None
Arterial Pulse Waveform Storage	1.2.840.10008. 5.1.4.1.1.9.5.1	for Non-In	Transfer Syntaxes for Non-Image Storage Services		None
Respiratory Waveform Storage	1.2.840.10008. 5.1.4.1.1.9.6.1	Transfer S for Non-In Storage S	nage	SCP	None

Abstract Syntax		Transfer Syntax		er Syntax Role	
Name	UID	Name List	UID List		Neg.
Standalone Modality LUT Storage	1.2.840.10008. 5.1.4.1.1.10	Transfer S for Non-Ir Storage S	nage	SCP	None
Standalone VOILUT Storage	1.2.840.10008. 5.1.4.1.11	Transfer S for Non-Ir Storage S	nage	SCP	None
Grayscale Softcopy Presentation State Storage	1.2.840.10008. 5.1.4.1.1111	Transfer S for Non-Ir Storage S	nage	SCP	None
Color Softcopy Presentation State Storage	1.2.840.10008. 5.1.4.1.11.2	Transfer S for Non-Ir Storage S	nage	SCP	None
Pseudo Color Softcopy Presentation State Storage	1.2.840.10008. 5.1.4.1.1.13	for Non-Ir	Transfer Syntaxes for Non-Image Storage Services		None
Blending Softcopy Presentation State Storage	1.2.840.10008. 5.1.4.1.111.4	for Non-Ir	Transfer Syntaxes for Non-Image Storage Services		None
XA XRF Grayscale Softcopy Presentation State Storage	1.2.840.10008. 5.1.4.1.111.5	for Non-Ir	Transfer Syntaxes for Non-Image Storage Services		None
Grayscale Planar MPR Volumetric Presentation State Storage	1.2.840.10008. 5.1.4.1.111.6	for Non-Ir	Transfer Syntaxes for Non-Image Storage Services		None
Compositing Planar MPR Volumetric Presentation State Storage	1.2.840.10008. 5.1.4.1.111.7	for Non-Ir	Transfer Syntaxes for Non-Image Storage Services		None
Advanced Blending Presentation State Storage	1.2.840.10008. 5.1.4.1.111.8	Transfer Syntaxes for Non-Image Storage Services		SCP	None
Volume Rendering Volumetric Presentation State Storage	1.2.840.10008. 5.1.4.1.111.9	Transfer Syntaxes for Non-Image Storage Services		SCP	None
Segmented Volume Rendering Volumetric Presentation State Storage	1.2.840.10008. 5.1.4.1.11110	for Non-Ir	Transfer Syntaxes for Non-Image Storage Services		None

Abstract Syntax		Transfer	ransfer Syntax Role		Ext.
Name	UID	Name List	UID List		Neg.
Multiple Volume Rendering Volumetric Presentation State Storage	1.2.840.10008. 5.1.4.1.1111	for Non-Ir	Transfer Syntaxes for Non-Image Storage Services		None
X-Ray Angiographic Image Storage	1.2.840.10008. 5.1.4.1.12.1	Transfer S for Non-Ir Storage S	nage	SCP	None
Enhanced XA Image Storage	1.2.840.10008. 5.1.4.1.1.2.1.1	Transfer S for Non-Ir Storage S	nage	SCP	None
X-Ray Radiofluoroscopic Image Storage	1.2.840.10008. 5.1.4.1.1.2.2	Transfer S for Non-Ir Storage S	nage	SCP	None
Enhanced XRF Image Storage	1.2.840.10008. 5.1.4.1.1.12.2.1	for Non-Ir	Transfer Syntaxes for Non-Image Storage Services		None
X-Ray Angiographic Bi Plane Image Storage RETIRED	1.2.840.10008. 5.1.4.1.12.3	for Non-Ir	Transfer Syntaxes for Non-Image Storage Services		None
X-Ray 3D Angiographic Image Storage	1.2.840.10008. 5.1.4.1.1.3.1.1	for Non-Ir	Transfer Syntaxes for Non-Image Storage Services		None
X-Ray 3D Craniofacial Image Storage	1.2.840.10008. 5.1.4.1.1.3.1.2	for Non-Ir	Transfer Syntaxes for Non-Image Storage Services		None
Breast Tomosynthesis Image Storage	1.2.840.10008. 5.1.4.1.1.3.1.3	for Non-Ir	Transfer Syntaxes for Non-Image Storage Services		None
Breast Projection X-Ray Image Storage For Presentation	1.2.840.10008. 5.1.4.1.1.3.1.4	for Non-Ir	Transfer Syntaxes for Non-Image Storage Services		None
Breast Projection X-Ray Image Storage For Processing	1.2.840.10008. 5.1.4.1.1.3.1.5	for Non-Ir	Transfer Syntaxes for Non-Image Storage Services		None
Intravascular Optical Coherence Tomography Image Storage For Presentation	1.2.840.10008. 5.1.4.1.1.14.1	for Non-Ir	Transfer Syntaxes for Non-Image Storage Services		None

Abstract Syntax		Transfer	Syntax	Role	Ext.
Name	UID	Name List	UID List		Neg.
Intravascular Optical Coherence Tomography Image Storage For Processing	1.2.840.10008. 5.1.4.1.1.14.2	for Non-Ir	Transfer Syntaxes for Non-Image Storage Services		None
Nuclear Medicine Image Storage	1.2.840.10008. 5.1.4.1.1.20	Transfer S for Non-Ir Storage S	nage	SCP	None
Raw Data Storage	1.2.840.10008. 5.1.4.1.1.66	Transfer S for Non-Ir Storage S	nage	SCP	None
Spatial Registration Storage	1.2.840.10008. 5.1.4.1.1.66.1	Transfer S for Non-Ir Storage S	nage	SCP	None
Spatial Fiducials Storage	1.2.840.10008. 5.1.4.1.1.66.2	for Non-Ir	Transfer Syntaxes for Non-Image Storage Services		None
Deformable Spatial Registration Storage	1.2.840.10008. 5.1.4.1.1.66.3	for Non-Ir	Transfer Syntaxes for Non-Image Storage Services		None
Segmentation Storage	1.2.840.10008. 5.1.4.1.1.66.4	for Non-Ir	Transfer Syntaxes for Non-Image Storage Services		None
Surface Segmentation Storage	1.2.840.10008. 5.1.4.1.1.66.5	for Non-Ir	Transfer Syntaxes for Non-Image Storage Services		None
Tractography Results Storage	1.2.840.10008. 5.1.4.1.1.66.6	for Non-Ir	Transfer Syntaxes for Non-Image Storage Services		None
Real World Value Mapping Storage	1.2.840.10008. 5.1.4.1.1.67	Transfer Syntaxes for Non-Image Storage Services		SCP	None
Surface Scan Mesh Storage	1.2.840.10008. 5.1.4.1.1.68.1	Transfer Syntaxes for Non-Image Storage Services		SCP	None
Surface Scan Point Cloud Storage	1.2.840.10008. 5.1.4.1.1.68.2	Transfer S for Non-Ir Storage S	nage	SCP	None

Abstract Syntax		Transfer	Syntax	Role	Ext.
Name	UID	Name List	UID List		Neg.
VL Image Storage	1.2.840.10008. 5.1.4.1.1.77.1	Transfer S for Non-II Storage S	mage	SCP	None
VL Endoscopic Image Storage	1.2.840.10008. 5.1.4.1.1.77.1.1	Transfer S for Non-II Storage S	mage	SCP	None
Video Endoscopic Image Storage	1.2.840.10008. 5.1.4.1.1.77.1.1.1	Transfer S for Non-II Storage S	mage	SCP	None
VL Microscopic Image Storage	1.2.840.10008. 5.1.4.1.1.77.1.2	Transfer S for Non-II Storage S	mage	SCP	None
Video Microscopic Image Storage	1.2.840.10008. 5.1.4.1.1.77.1.2.1	for Non-I	Transfer Syntaxes for Non-Image Storage Services		None
VL Slide Coordinates Microscopic Image Storage	1.2.840.10008. 5.1.4.1.1.77.1.3	for Non-I	Transfer Syntaxes for Non-Image Storage Services		None
VL Photographic Image Storage	1.2.840.10008. 5.1.4.1.1.77.1.4	for Non-I	Transfer Syntaxes for Non-Image Storage Services		None
Video Photographic Image Storage	1.2.840.10008. 5.1.4.1.1.77.1.4.1	for Non-I	Transfer Syntaxes for Non-Image Storage Services		None
Ophthalmic Photography 8-Bit Image Storage	1.2.840.10008. 5.1.4.1.1.77.1.5.1	for Non-I	Transfer Syntaxes for Non-Image Storage Services		None
Ophthalmic Photography 16-Bit Image Storage	1.2.840.10008. 5.1.4.1.1.77.1.5.2	Transfer Syntaxes for Non-Image Storage Services		SCP	None
Stereometric Relationship Storage	1.2.840.10008. 5.1.4.1.1.77.1.5.3	Transfer Syntaxes for Non-Image Storage Services		SCP	None
Ophthalmic Tomography Image Storage	1.2.840.10008. 5.1.4.1.1.77.1.5.4	Transfer S for Non-II Storage S	mage	SCP	None

Abstract Syntax		Transfer	Syntax	Role	Ext.
Name	UID	Name List	UID List	_	Neg.
Wide Field Ophthalmic Photography Stereographic Projection Image Storage	1.2.840.10008. 5.1.4.1.1.77.1.5.5	for Non-Ir	Transfer Syntaxes for Non-Image Storage Services		None
Wide Field Ophthalmic Photography 3D Coordinates Image Storage	1.2.840.10008. 5.1.4.1.1.77.1.5.6	Transfer S for Non-Ir Storage S	nage	SCP	None
Ophthalmic Optical Coherence Tomography En Face Image Storage	1.2.840.10008. 5.1.4.1.1.77.1.5.7	Transfer S for Non-Ir Storage S	nage	SCP	None
Ophthalmic Optical Coherence Tomography Bscan Volume Analysis Storage	1.2.840.10008. 5.1.4.1.1.77.1.5.8	for Non-Ir	Transfer Syntaxes for Non-Image Storage Services		None
VL Whole Slide Microscopy Image Storage	1.2.840.10008. 5.1.4.1.1.77.1.6	for Non-Ir	Transfer Syntaxes for Non-Image Storage Services		None
VL Multiframe Image Storage RETIRED	1.2.840.10008. 5.1.4.1.1.77.2	for Non-Ir	Transfer Syntaxes for Non-Image Storage Services		None
Lensometry Measurements Storage	1.2.840.10008. 5.1.4.1.1.78.1	for Non-Ir	Transfer Syntaxes for Non-Image Storage Services		None
Autorefraction Measurements Storage	1.2.840.10008. 5.1.4.1.1.78.2	for Non-Ir	Transfer Syntaxes for Non-Image Storage Services		None
Keratometry Measurements Storage	1.2.840.10008. 5.1.4.1.1.78.3	for Non-Ir	Transfer Syntaxes for Non-Image Storage Services		None
Subjective Refraction Measurements Storage	1.2.840.10008. 5.1.4.1.1.78.4	Transfer Syntaxes for Non-Image Storage Services		SCP	None
Visual Acuity Measurements Storage	1.2.840.10008. 5.1.4.1.1.78.5	Transfer S for Non-Ir Storage S	nage	SCP	None

Abstract Syntax		Transfer	Syntax	Role	Ext.
Name	UID	Name List	UID List		Neg.
Spectacle Prescription Report Storage	1.2.840.10008. 5.1.4.1.1.78.6	Transfer S for Non-Ir Storage S	nage	SCP	None
Ophthalmic Axial Measurements Storage	1.2.840.10008. 5.1.4.1.1.78.7	Transfer S for Non-Ir Storage S	nage	SCP	None
Intraocular Lens Calculations Storage	1.2.840.10008. 5.1.4.1.1.78.8	Transfer S for Non-Ir Storage S	nage	SCP	None
Macular Grid Thickness And Volume Report Storage	1.2.840.10008. 5.1.4.1.1.79.1	Transfer S for Non-Ir Storage S	nage	SCP	None
Ophthalmic Visual Field Static Perimetry Measurements Storage	1.2.840.10008. 5.1.4.1.1.80.1	for Non-Ir	Transfer Syntaxes for Non-Image Storage Services		None
Ophthalmic Thickness Map Storage	1.2.840.10008. 5.1.4.1.1.81.1	for Non-Ir	Transfer Syntaxes for Non-Image Storage Services		None
Corneal Topography Map Storage	1.2.840.10008. 5.1.4.1.1.82.1	for Non-Ir	Transfer Syntaxes for Non-Image Storage Services		None
Basic Text SR Storage	1.2.840.10008. 5.1.4.1.1.88.11	for Non-Ir	Transfer Syntaxes for Non-Image Storage Services		None
Enhanced SR Storage	1.2.840.10008. 5.1.4.1.1.88.22	for Non-Ir	Transfer Syntaxes for Non-Image Storage Services		None
Comprehensive SR Storage	1.2.840.10008. 5.1.4.1.1.88.33	Transfer Syntaxes for Non-Image Storage Services		SCP	None
Comprehensive 3D SR Storage	1.2.840.10008. 5.1.4.1.1.88.34	Transfer S for Non-Ir Storage S	nage	SCP	None
Extensible SR Storage	1.2.840.10008. 5.1.4.1.1.88.35	Transfer S for Non-Ir Storage S	nage	SCP	None

Abstract Syntax		Transfer	Syntax	Role	Ext.
Name	UID	Name List	UID List		Neg.
Procedure Log Storage	1.2.840.10008. 5.1.4.1.1.88.40	for Non-Ir	Transfer Syntaxes for Non-Image Storage Services		None
Mammography CAD SR Storage	1.2.840.10008. 5.1.4.1.1.88.50	Transfer S for Non-Ir Storage S	nage	SCP	None
Key Object Selection Document Storage	1.2.840.10008. 5.1.4.1.1.88.59	Transfer S for Non-Ir Storage S	nage	SCP	None
Chest CAD SR Storage	1.2.840.10008. 5.1.4.1.1.88.65	Transfer S for Non-Ir Storage S	nage	SCP	None
X-Ray Radiation Dose SR Storage	1.2.840.10008. 5.1.4.1.1.88.67	for Non-Ir	Transfer Syntaxes for Non-Image Storage Services		None
Radiopharmaceutical Radiation Dose SR Storage	1.2.840.10008. 5.1.4.1.1.88.68	for Non-Ir	Transfer Syntaxes for Non-Image Storage Services		None
Colon CAD SR Storage	1.2.840.10008. 5.1.4.1.1.88.69	for Non-Ir	Transfer Syntaxes for Non-Image Storage Services		None
Implantation Plan SR Document Storage	1.2.840.10008. 5.1.4.1.1.88.70	for Non-Ir	Transfer Syntaxes for Non-Image Storage Services		None
Acquisition Context SR Storage	1.2.840.10008. 5.1.4.1.1.88.71	for Non-Ir	Transfer Syntaxes for Non-Image Storage Services		None
Simplified Adult Echo SR Storage	1.2.840.10008. 5.1.4.1.1.88.72	for Non-Ir	Transfer Syntaxes for Non-Image Storage Services		None
Patient Radiation Dose SR Storage	1.2.840.10008. 5.1.4.1.1.88.73	Transfer Syntaxes for Non-Image Storage Services		SCP	None
Planned Imaging Agent Administration SR Storage	1.2.840.10008. 5.1.4.1.1.88.74	Transfer S for Non-Ir Storage S	nage	SCP	None

Abstract Syntax		Transfer	Syntax	Role	Ext.
Name	UID	Name List	UID List		Neg.
Performed Imaging Agent Administration SR Storage	1.2.840.10008. 5.1.4.1.1.88.75	for Non-Ir	Transfer Syntaxes for Non-Image Storage Services		None
Content Assessment Results Storage	1.2.840.10008. 5.1.4.1.1.90.1	Transfer S for Non-Ir Storage S	nage	SCP	None
Encapsulated PDF Storage	1.2.840.10008. 5.1.4.1.1.104.1	Transfer S for Non-Ir Storage S	nage	SCP	None
Encapsulated CDA Storage	1.2.840.10008. 5.1.4.1.1.104.2	Transfer S for Non-Ir Storage S	nage	SCP	None
Encapsulated STL Storage	1.2.840.10008. 5.1.4.1.1.104.3	for Non-Ir	Transfer Syntaxes for Non-Image Storage Services		None
Positron Emission Tomography Image Storage	1.2.840.10008. 5.1.4.1.1.128	for Non-Ir	Transfer Syntaxes for Non-Image Storage Services		None
Legacy Converted Enhanced PET Image Storage	1.2.840.10008. 5.1.4.1.1.128.1	for Non-Ir	Transfer Syntaxes for Non-Image Storage Services		None
Enhanced PET Image Storage	1.2.840.10008. 5.1.4.1.1.130	for Non-Ir	Transfer Syntaxes for Non-Image Storage Services		None
Basic Structured Display Storage	1.2.840.10008. 5.1.4.1.1.31	for Non-Ir	Transfer Syntaxes for Non-Image Storage Services		None
CT Defined Procedure Protocol Storage	1.2.840.10008. 5.1.4.1.1.200.1	for Non-Ir	Transfer Syntaxes for Non-Image Storage Services		None
CT Performed Procedure Protocol Storage	1.2.840.10008. 5.1.4.1.1.200.2	for Non-Ir	Transfer Syntaxes for Non-Image Storage Services		None
Protocol Approval Storage	1.2.840.10008. 5.1.4.1.1.200.3	Transfer S for Non-Ir Storage S	nage	SCP	None

Abstract Syntax		Transfer Sy	ntax	Role	Ext.
Name	UID	Name List			Neg.
RT Image Storage	1.2.840.10008. 5.1.4.1.1.481.1	for Non-Ima	Transfer Syntaxes for Non-Image Storage Services		None
RT Dose Storage	1.2.840.10008. 5.1.4.1.1.481.2	Transfer Sy for Non-Ima Storage Se	age	SCP	None
RT Structure Set Storage	1.2.840.10008. 5.1.4.1.1.481.3	Transfer Sy for Non-Ima Storage Se	age	SCP	None
RT Beams Treatment Record Storage	1.2.840.10008. 5.1.4.1.1.481.4	Transfer Sy for Non-Ima Storage Se	age	SCP	None
RT Plan Storage	1.2.840.10008. 5.1.4.1.1.481.5	for Non-Ima	Transfer Syntaxes for Non-Image Storage Services		None
RT Brachy Treatment Record Storage	1.2.840.10008. 5.1.4.1.1.481.6	for Non-Ima	Transfer Syntaxes for Non-Image Storage Services		None
RT Treatment Summary Record Storage	1.2.840.10008. 5.1.4.1.1.481.7	for Non-Ima	Transfer Syntaxes for Non-Image Storage Services		None
RT Ion Plan Storage	1.2.840.10008. 5.1.4.1.1.481.8	for Non-Ima	Transfer Syntaxes for Non-Image Storage Services		None
RT Ion Beams Treatment Record Storage	1.2.840.10008. 5.1.4.1.1.481.9	for Non-Ima	Transfer Syntaxes for Non-Image Storage Services		None
RT Physician Intent Storage	1.2.840.10008. 5.1.4.1.1.481.10	for Non-Ima	Transfer Syntaxes for Non-Image Storage Services		None
RT Segment Annotation Storage	1.2.840.10008. 5.1.4.1.1.481.11	for Non-Ima	Transfer Syntaxes for Non-Image Storage Services		None
RT Radiation Set Storage	1.2.840.10008. 5.1.4.1.1.481.12	Transfer Sy for Non-Ima Storage Se	age	SCP	None

Abstract Syntax		Transfer S	Syntax	Role	Ext.
Name	UID	Name List			Neg.
CArm Photon Electron Radiation Storage	1.2.840.10008. 5.1.4.11.481.13	Transfer S for Non-In Storage S	nage	SCP	None
RT Beams Delivery Instruction Storage	1.2.840.10008. 5.1.4.34.7	for Non-In	Transfer Syntaxes for Non-Image Storage Services		None
RT Brachy Application Setup Delivery Instruction Storage	1.2.840.10008. 5.1.4.34.10	Transfer Syntaxes for Non-Image Storage Services		SCP	None
Hanging Protocol Storage	1.2.840.10008. 5.1.4.38.1	Transfer Syntaxes for Non-Image Storage Services		SCP	None
Generic Implant Template Storage	1.2.840.10008. 5.1.4.43.1	Transfer Syntaxes for Non-Image Storage Services		SCP	None
Implant Assembly Template Storage	1.2.840.10008. 5.1.4.44.1	Transfer Syntaxes for Non-Image Storage Services		SCP	None
Implant Template Group Storage	1.2.840.10008. 5.1.4.45.1	for Non-In	Transfer Syntaxes for Non-Image Storage Services		None

Proposed Transfer Syntaxes for Non-Image Storage Services:

Name	UID
Implicit VR Little Endian	1.2.840.10008.1.2
Explicit VR Little Endian	1.2.840.10008.1.2.1

Proposed Transfer Syntaxes for Image Storage Services:

Name	UID
Implicit VR Little Endian	1.2.840.10008.1.2
Explicit VR Little Endian	1.2.840.10008.1.2.1
Explicit VR Big Endian	1.2.840.10008.1.2.2
Deflated Explicit VR Little Endian	1.2.840.10008.1.2.1.99
JPEG Baseline (Process 1)	1.2.840.10008.1.2.4.50

Name	UID
JPEG Extended (Process 2 & 4)	1.2.840.10008.1.2.4.51
JPEG Extended (Process 3 & 5)	1.2.840.10008.1.2.4.52
JPEG Spectral Selection, Non-Hierarchical (Process 6 & 8)	1.2.840.10008.1.2.4.53
JPEG Spectral Selection, Non-Hierarchical (Process 7 & 9)	1.2.840.10008.1.2.4.54
JPEG Full Progression, Non-Hierarchical (Process 10 & 12)	1.2.840.10008.1.2.4.55
JPEG Full Progression, Non-Hierarchical (Process 11 & 13)	1.2.840.10008.1.2.4.56
JPEG Lossless, Non-Hierarchical (Process 14)	1.2.840.10008.1.2.4.57
JPEG Lossless, Non-Hierarchical (Process 15)	1.2.840.10008.1.2.4.58
JPEG Extended, Hierarchical (Process 16 & 18)	1.2.840.10008.1.2.4.59
JPEG Extended, Hierarchical (Process 17 & 19)	1.2.840.10008.1.2.4.60
JPEG Spectral Selection, Hierarchical (Process 20 & 22)	1.2.840.10008.1.2.4.61
JPEG Spectral Selection, Hierarchical (Process 21 & 23)	1.2.840.10008.1.2.4.62
JPEG Full Progression, Hierarchical (Process 24 & 26)	1.2.840.10008.1.2.4.63
JPEG Full Progression, Hierarchical (Process 25 & 27)	1.2.840.10008.1.2.4.64
JPEG Lossless, Hierarchical (Process 28)	1.2.840.10008.1.2.4.65
JPEG Lossless, Hierarchical (Process 29)	1.2.840.10008.1.2.4.66
JPEG Lossless, Non-Hierarchical, First-Order Prediction	1.2.840.10008.1.2.4.70
JPEG-LS Lossless Image Compression	1.2.840.10008.1.2.4.80
JPEG-LS Lossy (Near-Lossless) Image	1.2.840.10008.1.2.4.81
JPEG 2000 Image Compression (Lossless Only)	1.2.840.10008.1.2.4.90
JPEG 2000 Image Compression	1.2.840.10008.1.2.4.91
JPEG 2000 Part 2 Multi-component Image Compression (Lossless Only)	1.2.840.10008.1.2.4.92
JPEG 2000 Part 2 Multi-component Image Compression (Lossless or Lossy)	1.2.840.10008.1.2.4.93
RLE Lossless	1.2.840.10008.1.2.5
JPIP Referenced	1.2.840.10008.1.2.4.94
JPIP Referenced Deflate	1.2.840.10008.1.2.4.95
MPEG2 Main Profile @ Main Level (changed with DICOM 2016e to: MPEG2 Main Profile / Main Level)	1.2.840.10008.1.2.4.100
MPEG2 Main Profile @ High Level (changed with DICOM 2016e to: MPEG2 Main Profile / High Level)	1.2.840.10008.1.2.4.101

Name	UID
MPEG-4 AVC/H.264 High Profile / Level 4.1	1.2.840.10008.1.2.4.102
MPEG-4 AVC/H.264 BD-compatible High Profile / Level 4.1	1.2.840.10008.1.2.4.103
MPEG-4 AVC/H.264 High Profile / Level 4.2 For 2D Video	1.2.840.10008.1.2.4.104
MPEG-4 AVC/H.264 High Profile / Level 4.2 For 3D Video	1.2.840.10008.1.2.4.105
MPEG-4 AVC/H.264 Stereo High Profile / Level 4.2	1.2.840.10008.1.2.4.106
HEVC/H.265 Main Profile / Level 5.1	1.2.840.10008.1.2.4.107
HEVC/H.265 Main 10 Profile / Level 5.1	1.2.840.10008.1.2.4.108

3.2.1.3.1.3 Specific Conformance for Image, SR, KIN and SPS SOP Classes

When a SOP Instance is selected for export from INOBITEC DICOM Server (PACS) Store Service, its contents will be exported as it was originally received.

The Store Service AE will exhibit the following behaviour according to the Status Code value returned in a C-STORE Response from a destination C-STORE SCP:

Service Status	Further Meaning	Error Code	Behaviour
Success	Success	0000	The remote Storage SCP has successfully stored the exported SOP Instance. The appropriate PENDING or SUCCESS Status will be sent in the C-MOVE Response. Success indication message is output to the Service Log.
Pending	Pending		Transmission in progress.
Error	Unable To Process	c000	This is treated as a permanent Failure. The appropriate Status will be sent in the C-MOVE Response. Error indication message is output to the Service Log.
Cancelled	Sub Operations Terminated Due To Cancel Indication	fe00	Image transmission was cancelled before all images send.
*	*	Any other status code	This is treated as a permanent Failure. The appropriate Status will be sent in the C-MOVE Response. Error indication message is output to the Service Log.

INOBITEC DICOM Server (PACS) Store Service AE Communication Failure Behaviour:

Exception	Behaviour
Timeout expiry for an expected DICOM Message Request (DIMSE level timeout). I.e. The STORAGESCP AE is waiting for the next C-STORE Request on an open Association but the timer expires.	The Association is aborted by issuing a DICOM A-ABORT. Error message is output to the Service Log. If some Composite SOP Instances have already been successfully received then they are maintained in the database. They are not automatically discarded because of a later failure.
Timeout expiry for an expected DICOM PDU or TCP/IP packet (Low-level timeout). I.e. The STORAGE-SCP AE is waiting for the next C-STORE Data Set PDU but the timer expires.	The Association is aborted by issuing a DICOM A-ABORT. Error message is output to the Service Log.If a C-STORE Data Set has not been fully received then the data already received is discarded. If some Composite SOP Instances have already been successfully received over the Association then they are maintained in the database.
Association aborted by the SCU or the network layers indicate communication loss (i.e. low-level TCP/IP socket closure)	Error message is output to the Service Log. If some Composite SOP Instances have already been successfully received then they are maintained in the database. They are not automatically discarded because of a later failure.

3.2.1.4 Association Acceptance Policy

3.2.1.4.1 Activity – Receive Images and Storage Commitment Requests

3.2.1.4.1.1 Description and Sequencing of Activities

A remote peer DICOM Application Entity, acting as an Storage SCU, establish an association with INOBITEC DICOM Server (PACS) Store Service that accept these Associations for the purpose of receiving supported SOP Class Instances and Storage Commitment requests.

In the default configuration any Calling and Called AET will be accepted. But the Called AET does not correspond to the actual Storage Server AET, only a Presentation Context for the Verification SOP Class will be accepted and the SCU can only verify the DICOM Association, but cannot invoke any other related DICOM service.

When an association has been established the Sequencing of Real-World Activities is as described in Section 3.1.1, "Sequencing of Real-World Activities".

The Storage Server AE may reject Association attempts as shown in the table below. The Result, Source and Reason / Diag columns represent the values returned in the corresponding fields of an ASSOCIATE-RJ PDU (see PS 3.8, Section 9.3.4).

Result	Source	Reason	Description
1- rejected perma- nent	user	3 – calling AE title not recognized	The Association request contained an unrecognized Calling AE Title. An association request with the same parameters will NOT succeed at a later time unless configuration changes are made.

3.2.1.4.1.2 Accepted Presentation Contexts

INOBITEC DICOM Server (PACS) Store Service will accept Presentation Contexts as shown in the following table:

Abstract Syntax		Transfer S	Syntax	Role	Ext.
Name	UID	Name List	UID List	-	Neg.
Verification SOP Class	1.2.840.10008. 1.1	Implicit VR Little Endian	1.2.840. 10008.1.2	SCP	None
Stored Print Storage	1.2.840.10008. 5.1.1.27	Transfer Syntaxes for Non-Image Storage Services		SCP	None
Hardcopy Grayscale Image Storage	1.2.840.10008. 5.1.1.29	Transfer Syntaxes for Non-Image Storage Services		SCP	None
Hardcopy Color Image Storage	1.2.840.10008. 5.1.1.30	Transfer Syntaxes for Non-Image Storage Services		SCP	None
Computed Radiography Image Storage	1.2.840.10008. 5.1.4.1.1.1	for Non-Ir	Transfer Syntaxes for Non-Image Storage Services		None
Digital X-Ray Image Storage For Presentation	1.2.840.10008. 5.1.4.1.1.1	Transfer Syntaxes for Non-Image Storage Services		SCP	None
Digital X Ray Image Storage For Processing	1.2.840.10008. 5.1.4.1.1.1.1	Transfer Syntaxes for Non-Image Storage Services		SCP	None
Digital Mammography X-Ray Image Storage For Presentation	1.2.840.10008. 5.1.4.1.1.2	Transfer S for Non-Ir Storage S	nage	SCP	None

Abstract Syntax		Transfer	Syntax	Role	Ext.
Name	UID	Name List	UID List		Neg.
Digital Mammography X-Ray Image Storage For Processing	1.2.840.10008. 5.1.4.1.1.2.1	Transfer S for Non-Ir Storage S	nage	SCP	None
Digital Intra Oral X-Ray Image Storage For Presentation	1.2.840.10008. 5.1.4.1.1.3	Transfer S for Non-Ir Storage S	nage	SCP	None
Digital Intra Oral X-Ray Image Storage For Processing	1.2.840.10008. 5.1.4.1.1.3.1	Transfer S for Non-Ir Storage S	nage	SCP	None
CT Image Storage	1.2.840.10008. 5.1.4.1.1.2	Transfer S for Non-Ir Storage S	nage	SCP	None
Enhanced CT Image Storage	1.2.840.10008. 5.1.4.1.1.2.1	for Non-Ir	Transfer Syntaxes for Non-Image Storage Services		None
Legacy Converted Enhanced CT Image Storage	1.2.840.10008. 5.1.4.1.1.2.2	for Non-Ir	Transfer Syntaxes for Non-Image Storage Services		None
Ultrasound Multiframe Image Storage RETIRED	1.2.840.10008. 5.1.4.1.1.3	Transfer S for Non-Ir Storage S	nage	SCP	None
Ultrasound Multiframe Image Storage	1.2.840.10008. 5.1.4.1.1.3.1	Transfer S for Non-Ir Storage S	nage	SCP	None
MR Image Storage	1.2.840.10008. 5.1.4.1.1.4	for Non-Ir	Transfer Syntaxes for Non-Image Storage Services		None
Enhanced MR Image Storage	1.2.840.10008. 5.1.4.1.1.4.1	for Non-Ir	Transfer Syntaxes for Non-Image Storage Services		None
MR Spectroscopy Storage	1.2.840.10008. 5.1.4.1.1.4.2	for Non-Ir	Transfer Syntaxes for Non-Image Storage Services		None
Enhanced MR Color Image Storage	1.2.840.10008. 5.1.4.1.1.4.3	Transfer S for Non-Ir Storage S	nage	SCP	None

Abstract Syntax		Transfer	Transfer Syntax		Ext.
Name	UID	Name List UID List			Neg.
Legacy Converted Enhanced MR Image Storage	1.2.840.10008. 5.1.4.1.1.4.4	Transfer S for Non-Ir Storage S	nage	SCP	None
Nuclear Medicine Image Storage	1.2.840.10008. 5.1.4.1.1.5	Transfer S for Non-Ir Storage S	nage	SCP	None
Ultrasound Image Storage RETIRED	1.2.840.10008. 5.1.4.1.1.6	Transfer S for Non-Ir Storage S	nage	SCP	None
Ultrasound Image Storage	1.2.840.10008. 5.1.4.1.1.6.1	Transfer S for Non-Ir Storage S	nage	SCP	None
Enhanced US Volume Storage	1.2.840.10008. 5.1.4.1.1.6.2	for Non-Ir	Transfer Syntaxes for Non-Image Storage Services		None
Secondary Capture Image Storage	1.2.840.10008. 5.1.4.1.1.7	for Non-Ir	Transfer Syntaxes for Non-Image Storage Services		None
Multiframe Single Bit Secondary Capture Image Storage	1.2.840.10008. 5.1.4.1.1.7.1	Transfer S for Non-Ir Storage S	nage	SCP	None
Multiframe Grayscale Byte Secondary Capture Image Storage	1.2.840.10008. 5.1.4.1.1.7.2	Transfer S for Non-Ir Storage S	nage	SCP	None
Multiframe Grayscale Word Secondary Capture Image Storage	1.2.840.10008. 5.1.4.1.1.7.3	Transfer S for Non-Ir Storage S	nage	SCP	None
Multiframe True Color Secondary Capture Image Storage	1.2.840.10008. 5.1.4.1.1.7.4	for Non-Ir	Transfer Syntaxes for Non-Image Storage Services		None
Standalone Overlay Storage	1.2.840.10008. 5.1.4.1.1.8	Transfer Syntaxes for Non-Image Storage Services		SCP	None
Standalone Curve Storage	1.2.840.10008. 5.1.4.1.1.9	Transfer S for Non-Ir Storage S	nage	SCP	None

Abstract Syntax		Transfer	Syntax	Role	Ext.
Name	UID	Name List	List UID List		Neg.
Twelve Lead ECG Waveform Storage	1.2.840.10008. 5.1.4.1.1.9.1.1	Transfer S for Non-Ir Storage S	nage	SCP	None
General ECG Waveform Storage	1.2.840.10008. 5.1.4.1.1.9.1.2	Transfer S for Non-Ir Storage S	nage	SCP	None
Ambulatory ECG Waveform Storage	1.2.840.10008. 5.1.4.1.1.9.1.3	Transfer S for Non-Ir Storage S	nage	SCP	None
Hemodynamic Waveform Storage	1.2.840.10008. 5.1.4.1.1.9.2.1	Transfer S for Non-Ir Storage S	nage	SCP	None
Cardiac Electrophysiology Waveform Storage	1.2.840.10008. 5.1.4.1.1.9.3.1	for Non-Ir	Transfer Syntaxes for Non-Image Storage Services		None
Basic Voice Audio Waveform Storage	1.2.840.10008. 5.1.4.1.1.9.4.1	for Non-Ir	Transfer Syntaxes for Non-Image Storage Services		None
General Audio Waveform Storage	1.2.840.10008. 5.1.4.1.1.9.4.2	Transfer S for Non-Ir Storage S	nage	SCP	None
Arterial Pulse Waveform Storage	1.2.840.10008. 5.1.4.1.1.9.5.1	Transfer S for Non-Ir Storage S	nage	SCP	None
Respiratory Waveform Storage	1.2.840.10008. 5.1.4.1.1.9.6.1	for Non-Ir	Transfer Syntaxes for Non-Image Storage Services		None
Standalone Modality LUT Storage	1.2.840.10008. 5.1.4.1.1.10	for Non-Ir	Transfer Syntaxes for Non-Image Storage Services		None
Standalone VOILUT Storage	1.2.840.10008. 5.1.4.1.1.11	for Non-Ir	Transfer Syntaxes for Non-Image Storage Services		None
Grayscale Softcopy Presentation State Storage	1.2.840.10008. 5.1.4.1.1.11	Transfer S for Non-Ir Storage S	nage	SCP	None

Abstract Syntax		Transfer	Transfer Syntax		Ext.
Name	UID	Name List	UID List		Neg.
Color Softcopy Presentation State Storage	1.2.840.10008. 5.1.4.1.1.11.2	Transfer S for Non-Ir Storage S	nage	SCP	None
Pseudo Color Softcopy Presentation State Storage	1.2.840.10008. 5.1.4.1.1.13	Transfer S for Non-Ir Storage S	nage	SCP	None
Blending Softcopy Presentation State Storage	1.2.840.10008. 5.1.4.1.1.11.4	Transfer S for Non-Ir Storage S	nage	SCP	None
XA XRF Grayscale Softcopy Presentation State Storage	1.2.840.10008. 5.1.4.1.1.11.5	Transfer S for Non-Ir Storage S	nage	SCP	None
Grayscale Planar MPR Volumetric Presentation State Storage	1.2.840.10008. 5.1.4.1.1.11.6	for Non-Ir	Transfer Syntaxes for Non-Image Storage Services		None
Compositing Planar MPR Volumetric Presentation State Storage	1.2.840.10008. 5.1.4.1.1.17	for Non-Ir	Transfer Syntaxes for Non-Image Storage Services		None
Advanced Blending Presentation State Storage	1.2.840.10008. 5.1.4.1.1.11.8	Transfer S for Non-Ir Storage S	nage	SCP	None
Volume Rendering Volumetric Presentation State Storage	1.2.840.10008. 5.1.4.1.1.11.9	Transfer S for Non-Ir Storage S	nage	SCP	None
Segmented Volume Rendering Volumetric Presentation State Storage	1.2.840.10008. 5.1.4.1.11110	for Non-Ir	Transfer Syntaxes for Non-Image Storage Services		None
Multiple Volume Rendering Volumetric Presentation State Storage	1.2.840.10008. 5.1.4.1.1.11	for Non-Ir	Transfer Syntaxes for Non-Image Storage Services		None
X-Ray Angiographic Image Storage	1.2.840.10008. 5.1.4.1.1.12.1	for Non-Ir	Transfer Syntaxes for Non-Image Storage Services		None
Enhanced XA Image Storage	1.2.840.10008. 5.1.4.1.1.2.1.1	Transfer S for Non-Ir Storage S	nage	SCP	None

Abstract Syntax		Transfer Sy	Transfer Syntax		Ext.
Name	UID	Name List	UID List		Neg.
X-Ray Radiofluoroscopic Image Storage	1.2.840.10008. 5.1.4.1.12.2	Transfer Sy for Non-Ima Storage Se	age	SCP	None
Enhanced XRF Image Storage	1.2.840.10008. 5.1.4.1.1.2.2.1	Transfer Sy for Non-Ima Storage Se	age	SCP	None
X-Ray Angiographic Bi Plane Image Storage RETIRED	1.2.840.10008. 5.1.4.1.12.3	Transfer Sy for Non-Ima Storage Se	age	SCP	None
X-Ray 3D Angiographic Image Storage	1.2.840.10008. 5.1.4.1.1.3.1.1	Transfer Sy for Non-Ima Storage Se	age	SCP	None
X-Ray 3D Craniofacial Image Storage	1.2.840.10008. 5.1.4.1.1.3.1.2	for Non-Ima	Transfer Syntaxes for Non-Image Storage Services		None
Breast Tomosynthesis Image Storage	1.2.840.10008. 5.1.4.1.1.3.1.3	for Non-Ima	Transfer Syntaxes for Non-Image Storage Services		None
Breast Projection X-Ray Image Storage For Presentation	1.2.840.10008. 5.1.4.1.1.3.1.4	Transfer Sy for Non-Ima Storage Se	age	SCP	None
Breast Projection X-Ray Image Storage For Processing	1.2.840.10008. 5.1.4.1.1.3.1.5	Transfer Sy for Non-Ima Storage Se	age	SCP	None
Intravascular Optical Coherence Tomography Image Storage For Presentation	1.2.840.10008. 5.1.4.1.1.14.1	for Non-Ima	Transfer Syntaxes for Non-Image Storage Services		None
Intravascular Optical Coherence Tomography Image Storage For Processing	1.2.840.10008. 5.1.4.1.1.14.2	for Non-Ima	Transfer Syntaxes for Non-Image Storage Services		None
Nuclear Medicine Image Storage	1.2.840.10008. 5.1.4.1.1.20	Transfer Sy for Non-Ima Storage Se	age	SCP	None

Abstract Syntax		Transfer S	Syntax	Role	Ext.
Name	UID	Name List			Neg.
Raw Data Storage	1.2.840.10008. 5.1.4.1.1.66	Transfer S for Non-In Storage S	nage	SCP	None
Spatial Registration Storage	1.2.840.10008. 5.1.4.1.1.66.1	Transfer S for Non-In Storage S	nage	SCP	None
Spatial Fiducials Storage	1.2.840.10008. 5.1.4.1.1.66.2	Transfer S for Non-In Storage S	nage	SCP	None
Deformable Spatial Registration Storage	1.2.840.10008. 5.1.4.1.1.66.3	Transfer S for Non-In Storage S	nage	SCP	None
Segmentation Storage	1.2.840.10008. 5.1.4.1.1.66.4	for Non-In	Transfer Syntaxes for Non-Image Storage Services		None
Surface Segmentation Storage	1.2.840.10008. 5.1.4.1.1.66.5	for Non-In	Transfer Syntaxes for Non-Image Storage Services		None
Tractography Results Storage	1.2.840.10008. 5.1.4.1.1.66.6	Transfer S for Non-In Storage S	nage	SCP	None
Real World Value Mapping Storage	1.2.840.10008. 5.1.4.1.1.67	Transfer S for Non-In Storage S	nage	SCP	None
Surface Scan Mesh Storage	1.2.840.10008. 5.1.4.1.1.68.1	for Non-In	Transfer Syntaxes for Non-Image Storage Services		None
Surface Scan Point Cloud Storage	1.2.840.10008. 5.1.4.1.1.68.2	for Non-In	Transfer Syntaxes for Non-Image Storage Services		None
VL Image Storage	1.2.840.10008. 5.1.4.1.1.77.1	for Non-In	Transfer Syntaxes for Non-Image Storage Services		None
VL Endoscopic Image Storage	1.2.840.10008. 5.1.4.1.1.77.1.1	Transfer S for Non-In Storage S	nage	SCP	None

Abstract Syntax		Transfer	Transfer Syntax		Ext.
Name	UID	Name List UID List			Neg.
Video Endoscopic Image Storage	1.2.840.10008. 5.1.4.1.1.77.1.1.1	Transfer S for Non-Ir Storage S	nage	SCP	None
VL Microscopic Image Storage	1.2.840.10008. 5.1.4.1.1.77.1.2	Transfer S for Non-Ir Storage S	nage	SCP	None
Video Microscopic Image Storage	1.2.840.10008. 5.1.4.1.1.77.1.2.1	Transfer S for Non-Ir Storage S	nage	SCP	None
VL Slide Coordinates Microscopic Image Storage	1.2.840.10008. 5.1.4.1.1.77.1.3	Transfer S for Non-Ir Storage S	nage	SCP	None
VL Photographic Image Storage	1.2.840.10008. 5.1.4.1.1.77.1.4	for Non-Ir	Transfer Syntaxes for Non-Image Storage Services		None
Video Photographic Image Storage	1.2.840.10008. 5.1.4.1.1.77.1.4.1	for Non-Ir	Transfer Syntaxes for Non-Image Storage Services		None
Ophthalmic Photography 8-Bit Image Storage	1.2.840.10008. 5.1.4.1.1.77.1.5.1	Transfer S for Non-Ir Storage S	nage	SCP	None
Ophthalmic Photography 16-Bit Image Storage	1.2.840.10008. 5.1.4.1.1.77.1.5.2	Transfer S for Non-Ir Storage S	nage	SCP	None
Stereometric Relationship Storage	1.2.840.10008. 5.1.4.1.1.77.1.5.3	for Non-Ir	Transfer Syntaxes for Non-Image Storage Services		None
Ophthalmic Tomography Image Storage	1.2.840.10008. 5.1.4.1.1.77.1.5.4	Transfer Syntaxes for Non-Image Storage Services		SCP	None
Wide Field Ophthalmic Photography Stereographic Projection Image Storage	1.2.840.10008. 5.1.4.1.1.77.1.5.5	Transfer S for Non-Ir Storage S	nage	SCP	None

Abstract Syntax		Transfer S	Transfer Syntax		Ext.
Name	UID	Name List UID List			Neg.
Wide Field Ophthalmic Photography 3D Coordinates Image Storage	1.2.840.10008. 5.1.4.1.1.77.1.5.6	Transfer S for Non-Ir Storage S	nage	SCP	None
Ophthalmic Optical Coherence Tomography En Face Image Storage	1.2.840.10008. 5.1.4.1.1.77.1.5.7	Transfer S for Non-Ir Storage S	nage	SCP	None
Ophthalmic Optical Coherence Tomography Bscan Volume Analysis Storage	1.2.840.10008. 5.1.4.1.1.77.1.5.8	for Non-Ir	Transfer Syntaxes for Non-Image Storage Services		None
VL Whole Slide Microscopy Image Storage	1.2.840.10008. 5.1.4.1.1.77.1.6	for Non-Ir	Transfer Syntaxes for Non-Image Storage Services		None
VL Multiframe Image Storage RETIRED	1.2.840.10008. 5.1.4.1.1.77.2	for Non-Ir	Transfer Syntaxes for Non-Image Storage Services		None
Lensometry Measurements Storage	1.2.840.10008. 5.1.4.1.1.78.1	Transfer S for Non-Ir Storage S	nage	SCP	None
Autorefraction Measurements Storage	1.2.840.10008. 5.1.4.1.1.78.2	Transfer S for Non-Ir Storage S	nage	SCP	None
Keratometry Measurements Storage	1.2.840.10008. 5.1.4.1.1.78.3	Transfer S for Non-Ir Storage S	nage	SCP	None
Subjective Refraction Measurements Storage	1.2.840.10008. 5.1.4.1.1.78.4	for Non-Ir	Transfer Syntaxes for Non-Image Storage Services		None
Visual Acuity Measurements Storage	1.2.840.10008. 5.1.4.1.1.78.5	Transfer Syntaxes for Non-Image Storage Services		SCP	None
Spectacle Prescription Report Storage	1.2.840.10008. 5.1.4.1.1.78.6	Transfer S for Non-Ir Storage S	nage	SCP	None

Abstract Syntax	Transfer	Transfer Syntax		Ext.	
Name	UID	Name List	UID List		Neg.
Ophthalmic Axial Measurements Storage	1.2.840.10008. 5.1.4.1.1.78.7	for Non-Ir	Transfer Syntaxes for Non-Image Storage Services		None
Intraocular Lens Calculations Storage	1.2.840.10008. 5.1.4.1.1.78.8	for Non-Ir	Transfer Syntaxes for Non-Image Storage Services		None
Macular Grid Thickness And Volume Report Storage	1.2.840.10008. 5.1.4.1.1.79.1	Transfer S for Non-Ir Storage S	nage	SCP	None
Ophthalmic Visual Field Static Perimetry Measurements Storage	1.2.840.10008. 5.1.4.1.1.80.1	Transfer S for Non-Ir Storage S	nage	SCP	None
Ophthalmic Thickness Map Storage	1.2.840.10008. 5.1.4.1.1.81.1	for Non-Ir	Transfer Syntaxes for Non-Image Storage Services		None
Corneal Topography Map Storage	1.2.840.10008. 5.1.4.1.1.82.1	for Non-Ir	Transfer Syntaxes for Non-Image Storage Services		None
Basic Text SR Storage	1.2.840.10008. 5.1.4.1.1.88.11	for Non-Ir	Transfer Syntaxes for Non-Image Storage Services		None
Enhanced SR Storage	1.2.840.10008. 5.1.4.1.1.88.22	for Non-Ir	Transfer Syntaxes for Non-Image Storage Services		None
Comprehensive SR Storage	1.2.840.10008. 5.1.4.1.1.88.33	for Non-Ir	Transfer Syntaxes for Non-Image Storage Services		None
Comprehensive 3D SR Storage	1.2.840.10008. 5.1.4.1.1.88.34	Transfer Syntaxes for Non-Image Storage Services		SCP	None
Extensible SR Storage	1.2.840.10008. 5.1.4.1.1.88.35	for Non-Ir	Transfer Syntaxes for Non-Image Storage Services		None
Procedure Log Storage	1.2.840.10008. 5.1.4.1.1.88.40	Transfer Syntaxes for Non-Image Storage Services		SCP	None

Abstract Syntax	Transfer S	Transfer Syntax		Ext.	
Name	UID	Name List	UID List		Neg.
Mammography CAD SR Storage	1.2.840.10008. 5.1.4.1.1.88.50	for Non-In	Transfer Syntaxes for Non-Image Storage Services		None
Key Object Selection Document Storage	1.2.840.10008. 5.1.4.1.1.88.59	for Non-In	Transfer Syntaxes for Non-Image Storage Services		None
Chest CAD SR Storage	1.2.840.10008. 5.1.4.1.1.88.65	Transfer S for Non-In Storage S	nage	SCP	None
X-Ray Radiation Dose SR Storage	1.2.840.10008. 5.1.4.1.1.88.67	Transfer S for Non-In Storage S	nage	SCP	None
Radiopharmaceutical Radiation Dose SR Storage	1.2.840.10008. 5.1.4.1.1.88.68	for Non-In	Transfer Syntaxes for Non-Image Storage Services		None
Colon CAD SR Storage	1.2.840.10008. 5.1.4.1.1.88.69	for Non-In	Transfer Syntaxes for Non-Image Storage Services		None
Implantation Plan SR Document Storage	1.2.840.10008. 5.1.4.1.1.88.70	for Non-In	Transfer Syntaxes for Non-Image Storage Services		None
Acquisition Context SR Storage	1.2.840.10008. 5.1.4.1.1.88.71	for Non-In	Transfer Syntaxes for Non-Image Storage Services		None
Simplified Adult Echo SR Storage	1.2.840.10008. 5.1.4.1.1.88.72	for Non-In	Transfer Syntaxes for Non-Image Storage Services		None
Patient Radiation Dose SR Storage	1.2.840.10008. 5.1.4.1.1.88.73	Transfer Syntaxes for Non-Image Storage Services		SCP	None
Planned Imaging Agent Administration SR Storage	1.2.840.10008. 5.1.4.1.1.88.74	for Non-In	Transfer Syntaxes for Non-Image Storage Services		None
Performed Imaging Agent Administration SR Storage	1.2.840.10008. 5.1.4.1.1.88.75	Transfer Syntaxes for Non-Image Storage Services		SCP	None

Abstract Syntax	Transfer	Transfer Syntax		Ext.	
Name	UID	Name List	UID List		Neg.
Content Assessment Results Storage	1.2.840.10008. 5.1.4.1.1.90.1	for Non-Ir	Transfer Syntaxes for Non-Image Storage Services		None
Encapsulated PDF Storage	1.2.840.10008. 5.1.4.1.1.104.1	for Non-Ir	Transfer Syntaxes for Non-Image Storage Services		None
Encapsulated CDA Storage	1.2.840.10008. 5.1.4.1.1.104.2	Transfer S for Non-Ir Storage S	nage	SCP	None
Encapsulated STL Storage	1.2.840.10008. 5.1.4.1.1.104.3	Transfer S for Non-Ir Storage S	nage	SCP	None
Positron Emission Tomography Image Storage	1.2.840.10008. 5.1.4.1.1.28	for Non-Ir	Transfer Syntaxes for Non-Image Storage Services		None
Legacy Converted Enhanced PET Image Storage	1.2.840.10008. 5.1.4.1.1.28.1	for Non-Ir	Transfer Syntaxes for Non-Image Storage Services		None
Enhanced PET Image Storage	1.2.840.10008. 5.1.4.1.1.130	for Non-Ir	Transfer Syntaxes for Non-Image Storage Services		None
Basic Structured Display Storage	1.2.840.10008. 5.1.4.1.1.31	for Non-Ir	Transfer Syntaxes for Non-Image Storage Services		None
CT Defined Procedure Protocol Storage	1.2.840.10008. 5.1.4.1.1.200.1	for Non-Ir	Transfer Syntaxes for Non-Image Storage Services		None
CT Performed Procedure Protocol Storage	1.2.840.10008. 5.1.4.1.1.200.2	Transfer Syntaxes for Non-Image Storage Services		SCP	None
Protocol Approval Storage	1.2.840.10008. 5.1.4.1.1.200.3	for Non-Ir	Transfer Syntaxes for Non-Image Storage Services		None
RT Image Storage	1.2.840.10008. 5.1.4.1.1.481.1	Transfer Syntaxes for Non-Image Storage Services		SCP	None

Abstract Syntax	Transfer Sy	ntax	Role	Ext.	
Name	UID	Name List	UID List		Neg.
RT Dose Storage	1.2.840.10008. 5.1.4.1.1.481.2	for Non-Ima	Transfer Syntaxes for Non-Image Storage Services		None
RT Structure Set Storage	1.2.840.10008. 5.1.4.1.1.481.3	for Non-Ima	Transfer Syntaxes for Non-Image Storage Services		None
RT Beams Treatment Record Storage	1.2.840.10008. 5.1.4.1.1.481.4	Transfer Syn for Non-Ima Storage Sen	ige	SCP	None
RT Plan Storage	1.2.840.10008. 5.1.4.1.1.481.5	Transfer Syn for Non-Ima Storage Sen	ige	SCP	None
RT Brachy Treatment Record Storage	1.2.840.10008. 5.1.4.1.1.481.6	for Non-Ima	Transfer Syntaxes for Non-Image Storage Services		None
RT Treatment Summary Record Storage	1.2.840.10008. 5.1.4.1.1.481.7	for Non-Ima	Transfer Syntaxes for Non-Image Storage Services		None
RT Ion Plan Storage	1.2.840.10008. 5.1.4.1.1.481.8	Transfer Syntaxes for Non-Image Storage Services		SCP	None
RT Ion Beams Treatment Record Storage	1.2.840.10008. 5.1.4.1.1.481.9	for Non-Ima	Transfer Syntaxes for Non-Image Storage Services		None
RT Physician Intent Storage	1.2.840.10008. 5.1.4.1.1.481.10	for Non-Ima	Transfer Syntaxes for Non-Image Storage Services		None
RT Segment Annotation Storage	1.2.840.10008. 5.1.4.1.1.481.11	Transfer Syntaxes for Non-Image Storage Services		SCP	None
RT Radiation Set Storage	1.2.840.10008. 5.1.4.1.1.481.12	for Non-Ima	Transfer Syntaxes for Non-Image Storage Services		None
CArm Photon Electron Radiation Storage	1.2.840.10008. 5.1.4.1.1.481.13	Transfer Syntaxes for Non-Image Storage Services		SCP	None

Abstract Syntax		Transfer S	Transfer Syntax		Ext.
Name	UID	Name List			Neg.
RT Beams Delivery Instruction Storage	1.2.840.10008. 5.1.4.34.7	Transfer Syntaxes for Non-Image Storage Services		SCP	None
RT Brachy Application Setup Delivery Instruction Storage	1.2.840.10008. 5.1.4.34.10	Transfer Syntaxes for Non-Image Storage Services		SCP	None
Hanging Protocol Storage	1.2.840.10008. 5.1.4.38.1	Transfer Syntaxes for Non-Image Storage Services		SCP	None
Generic Implant Template Storage	1.2.840.10008. 5.1.4.43.1	Transfer Syntaxes for Non-Image Storage Services		SCP	None
Implant Assembly Template Storage	1.2.840.10008. 5.1.4.44.1	Transfer Syntaxes for Non-Image Storage Services		SCP	None
Implant Template Group Storage	1.2.840.10008. 5.1.4.45.1	Transfer Syntaxes for Non-Image Storage Services		SCP	None

Accepted Transfer Syntaxes for Non-Image Storage Services:

Name	UID
Implicit VR Little Endian	1.2.840.10008.1.2
Explicit VR Little Endian	1.2.840.10008.1.2.1

Accepted Transfer Syntaxes for Image Storage Services:

Name	UID
Implicit VR Little Endian	1.2.840.10008.1.2
Explicit VR Little Endian	1.2.840.10008.1.2.1
Explicit VR Big Endian	1.2.840.10008.1.2.2
Deflated Explicit VR Little Endian	1.2.840.10008.1.2.1.99
JPEG Baseline (Process 1)	1.2.840.10008.1.2.4.50
JPEG Extended (Process 2 & 4)	1.2.840.10008.1.2.4.51
JPEG Extended (Process 3 & 5)	1.2.840.10008.1.2.4.52

Name	UID
JPEG Spectral Selection, Non-Hierarchical (Process 6 & 8)	1.2.840.10008.1.2.4.53
JPEG Spectral Selection, Non-Hierarchical (Process 7 & 9)	1.2.840.10008.1.2.4.54
JPEG Full Progression, Non-Hierarchical (Process 10 & 12)	1.2.840.10008.1.2.4.55
JPEG Full Progression, Non-Hierarchical (Process 11 & 13)	1.2.840.10008.1.2.4.56
JPEG Lossless, Non-Hierarchical (Process 14)	1.2.840.10008.1.2.4.57
JPEG Lossless, Non-Hierarchical (Process 15)	1.2.840.10008.1.2.4.58
JPEG Extended, Hierarchical (Process 16 & 18)	1.2.840.10008.1.2.4.59
JPEG Extended, Hierarchical (Process 17 & 19)	1.2.840.10008.1.2.4.60
JPEG Spectral Selection, Hierarchical (Process 20 & 22)	1.2.840.10008.1.2.4.61
JPEG Spectral Selection, Hierarchical (Process 21 & 23)	1.2.840.10008.1.2.4.62
JPEG Full Progression, Hierarchical (Process 24 & 26)	1.2.840.10008.1.2.4.63
JPEG Full Progression, Hierarchical (Process 25 & 27)	1.2.840.10008.1.2.4.64
JPEG Lossless, Hierarchical (Process 28)	1.2.840.10008.1.2.4.65
JPEG Lossless, Hierarchical (Process 29)	1.2.840.10008.1.2.4.66
JPEG Lossless, Non-Hierarchical, First-Order Prediction	1.2.840.10008.1.2.4.70
JPEG-LS Lossless Image Compression	1.2.840.10008.1.2.4.80
JPEG-LS Lossy (Near-Lossless) Image	1.2.840.10008.1.2.4.81
JPEG 2000 Image Compression (Lossless Only)	1.2.840.10008.1.2.4.90
JPEG 2000 Image Compression	1.2.840.10008.1.2.4.91
JPEG 2000 Part 2 Multi-component Image Compression (Lossless Only)	1.2.840.10008.1.2.4.92
JPEG 2000 Part 2 Multi-component Image Compression (Lossless or Lossy)	1.2.840.10008.1.2.4.93
RLE Lossless	1.2.840.10008.1.2.5
JPIP Referenced	1.2.840.10008.1.2.4.94
JPIP Referenced Deflate	1.2.840.10008.1.2.4.95
MPEG2 Main Profile @ Main Level (changed with DICOM 2016e to: MPEG2 Main Profile / Main Level)	1.2.840.10008.1.2.4.100
MPEG2 Main Profile @ High Level (changed with DICOM 2016e to: MPEG2 Main Profile / High Level)	1.2.840.10008.1.2.4.101
MPEG-4 AVC/H.264 High Profile / Level 4.1	1.2.840.10008.1.2.4.102
MPEG-4 AVC/H.264 BD-compatible High Profile / Level 4.1	1.2.840.10008.1.2.4.103

Name	UID
MPEG-4 AVC/H.264 High Profile / Level 4.2 For 2D Video	1.2.840.10008.1.2.4.104
MPEG-4 AVC/H.264 High Profile / Level 4.2 For 3D Video	1.2.840.10008.1.2.4.105
MPEG-4 AVC/H.264 Stereo High Profile / Level 4.2	1.2.840.10008.1.2.4.106
HEVC/H.265 Main Profile / Level 5.1	1.2.840.10008.1.2.4.107
HEVC/H.265 Main 10 Profile / Level 5.1	1.2.840.10008.1.2.4.108

If the Called AET is not corresponding to the actual Storage Server AET, it only will be accepted the Presentation Context for the Verification SOP Class.

3.2.1.4.1.3 Specific Conformance for Verification SOP Class

The INOBITEC DICOM Server (PACS) Store Service provides standard conformance to the DICOM Verification Service Class as a SCP. The status code for the C-ECHO is described in the following table:

Service	Further	Error	Behaviour
Status	Meaning	Code	
Success	Success	0000	The C-ECHO request is accepted

3.2.1.4.1.4 Specific Conformance for Storage SOP Classes

The associated Activity with the Storage service is the storage of medical DICOM data received over the network on a designated storage repository. The INOBITEC DICOM Server (PACS) Store Service AE will return a failure status if it is unable to store the received instance(s).

The INOBITEC DICOM Server (PACS) Store Service AE does not have any dependencies on the number of Associations used to send images to it. Images belonging to more than one Study or Series can be sent over a single or multiple Associations. Images belonging to a single Study or Series can also be sent over different Associations. There is no limit on either the number of SOP Instances or the maximum amount of total SOP Instance data that can be transferred over a single Association.

The INOBITEC DICOM Server (PACS) Store Service AE is configured to retain the original DICOM data in DICOM Part 10 compliant file format. The INOBITEC DICOM Server (PACS) Store Service AE is Level 2 (Full) conformance as a Storage SCP. In addition, all Private and SOP Class Extended Elements are maintained in the DICOM format files. In addition to saving all Elements in files, a subset of the Elements are stored in the INOBITEC DICOM Server (PACS) database to support query and retrieval requests and also allow updating of Patient, Study, and Series information by user input, or demographic and Study related messages.

If the received instance is a duplicate of a previously received instance, the old file and database information will not be overwritten with the new one. The INOBITEC DICOM Server (PACS) Store Service provides standard conformance to the DICOM Storage Service Class as a SCP. The status code for the C-STORE is described in the following table:

Service Status	Further Meaning	Error Code	Behaviour
Success	Success	0000	The Composite SOP Instance was successfully received, verified, and stored in the system repository
Error	Out Of Resources	a700	This status is returned due to internal errors such as a processing failure response from the internal database or a filesystem operation. The appropriate Status will be sent in the C-STORE Response. Error indication message is output to the Service Log

Store Service AE Communication Failure Reasons:

Exception	Behaviour
Timeout expiry for an expected DICOM Message Request (DIMSE level timeout). I.e. The STORAGESCP AE is waiting for the next C-STORE Request on an open Association but the timer expires.	The Association is aborted by issuing a DICOM A-ABORT. Error message is output to the Service Log. If some Composite SOP Instances have already been successfully received then they are maintained in the database. They are not automatically discarded because of a later failure.
Timeout expiry for an expected DICOM PDU or TCP/IP packet (Low-level timeout). I.e. The STORAGE-SCP AE is waiting for the next C-STORE Dataset PDU but the timer expires.	The Association is aborted by issuing a DICOM A-ABORT. Error message is output to the Service Log. If a C-STORE Data Set has not been fully received then the data already received is discarded. If some Composite SOP Instances have already been successfully received over the Association then they are maintained in the database.
Association aborted by the SCU or the network layers indicate communication loss (i.e. low-level TCP/IP socket closure)	Error message is output to the Service Log. If some Composite SOP Instances have already been successfully received then they are maintained in the database. They are not automatically discarded because of a later failure.

3.2.1.4.1.5 Specific Conformance for Storage Commitment SCP SOP Class

The associated Activity with the Storage Commitment Push Model service is the communication by the INOBITEC DICOM Server (PACS) Store Service AE to peer AEs that it has committed to permanently store Composite SOP Instances that have been sent to it. It thus allows peer AEs to determine whether the INOBITEC DICOM Server (PACS) Store Service has taken responsibility for the archiving of specific SOP Instances so that they can be flushed from the peer AE system. The INOBITEC DICOM Server (PACS) Store Service AE takes the list of Composite SOP Instance UIDs specified in a Storage Commitment Push Model N-ACTION Request and checks if they are present in the INOBITEC DICOM Server (PACS) Store Service repository. As long as the Composite SOP Instance UIDs are present in the database, the INOBITEC DI-COM Server (PACS) Storage Server AE will consider those Composite SOP Instance UIDs to be successfully archived. The INOBITEC DICOM Server (PACS) Store Service AE does not require the Composite SOP Instances to actually be successfully written to archive media in order to commit to responsibility for maintaining these SOP Instances. Once the INOBITEC DICOM Server (PACS) Store Service AE has checked for the existence of the specified Composite SOP Instances, it will then attempt to send the Notification request (N-EVENT-REPORT-RQ). The INOBITEC DICOM Server (PACS) Store Service AE will request a new Association with the peer AE that made the original N-ACTION Request. The INOBITEC DICOM Server (PACS) Store Service AE will not cache Storage Commitment Push Model N-ACTION Requests that specify Composite SOP Instances that have not yet been transferred to the INOBITEC DICOM Server (PACS) Store Service.

All peer AE's must be listed in Devices AE.

3.2.1.4.1.6 Specific Conformance for Storage Commitment SCU SOP Class

If Storage Commitment enabled in the settings, after sent SOP Instances to the regional PACS, the INOBITEC DICOM Server (PACS) send Storage Commitment Push Model N-ACTION Request, receive N-ACTION Response and will wait N-EVENT-REPORT Request in the new Association. When an N-EVENT-REPORT Request will come, the INOBITEC DICOM Server (PACS) check the Transaction UID for a match. In case of the successful check, the request processing will be continue. After parse the request, INOBITEC DICOM Server (PACS) send N-EVENT-REPORT Response with successful status.

In case when dataset is corrupted, the INOBITEC DICOM Server (PACS) send N-EVENT-REPORT Response with failure status. In any other case, response will have successful status. The active Transaction UIDs are stored in the RAM only, and are lost if the INOBITEC DICOM Server (PACS) is restarted.

Supported Referenced SOP Classes
Stored Print Storage
Hardcopy Grayscale Image Storage
Hardcopy Color Image Storage
Computed Radiography Image Storage
Digital X-Ray Image Storage For Presentation
Digital X Ray Image Storage For Processing
Digital Mammography X-Ray Image Storage For Presentation
Digital Mammography X-Ray Image Storage For Processing
Digital Intra Oral X-Ray Image Storage For Presentation

Supported Referenced SOP Classes
Digital Intra Oral X-Ray Image Storage For Processing
CT Image Storage
Enhanced CT Image Storage
Legacy Converted Enhanced CT Image Storage
Ultrasound Multiframe Image Storage RETIRED
Ultrasound Multiframe Image Storage
MR Image Storage
Enhanced MR Image Storage
MR Spectroscopy Storage
Enhanced MR Color Image Storage
Legacy Converted Enhanced MR Image Storage
Nuclear Medicine Image Storage
Ultrasound Image Storage RETIRED
Ultrasound Image Storage
Enhanced US Volume Storage
Secondary Capture Image Storage
Multiframe Single Bit Secondary Capture Image Storage
Multiframe Grayscale Byte Secondary Capture Image Storage
Multiframe Grayscale Word Secondary Capture Image Storage
Multiframe True Color Secondary Capture Image Storage
Standalone Overlay Storage
Standalone Curve Storage
Twelve Lead ECG Waveform Storage
General ECG Waveform Storage
Ambulatory ECG Waveform Storage
Hemodynamic Waveform Storage
Cardiac Electrophysiology Waveform Storage
Basic Voice Audio Waveform Storage
General Audio Waveform Storage
Arterial Pulse Waveform Storage

Supported	Referenced	SOP Classes

Respiratory Waveform Storage

Standalone Modality LUT Storage

Standalone VOILUT Storage

Grayscale Softcopy Presentation State Storage

Color Softcopy Presentation State Storage

Pseudo Color Softcopy Presentation State Storage

Blending Softcopy Presentation State Storage

XA XRF Grayscale Softcopy Presentation State Storage

Grayscale Planar MPR Volumetric Presentation State Storage

Compositing Planar MPR Volumetric Presentation State Storage

Advanced Blending Presentation State Storage

Volume Rendering Volumetric Presentation State Storage

Segmented Volume Rendering Volumetric Presentation State Storage

Multiple Volume Rendering Volumetric Presentation State Storage

X-Ray Angiographic Image Storage

Enhanced XA Image Storage

X-Ray Radiofluoroscopic Image Storage

Enhanced XRF Image Storage

X-Ray Angiographic Bi Plane Image Storage RETIRED

X-Ray 3D Angiographic Image Storage

X-Ray 3D Craniofacial Image Storage

Breast Tomosynthesis Image Storage

Breast Projection X-Ray Image Storage For Presentation

Breast Projection X-Ray Image Storage For Processing

Intravascular Optical Coherence Tomography Image Storage For Presentation

Intravascular Optical Coherence Tomography Image Storage For Processing

Nuclear Medicine Image Storage

Raw Data Storage

Spatial Registration Storage

Spatial Fiducials Storage

Supported Referenced SOP Classes
Deformable Spatial Registration Storage
Segmentation Storage
Surface Segmentation Storage
Tractography Results Storage
Real World Value Mapping Storage
Surface Scan Mesh Storage
Surface Scan Point Cloud Storage
VL Image Storage
VL Endoscopic Image Storage
Video Endoscopic Image Storage
VL Microscopic Image Storage
Video Microscopic Image Storage
VL Slide Coordinates Microscopic Image Storage
VL Photographic Image Storage
Video Photographic Image Storage
Ophthalmic Photography 8-Bit Image Storage
Ophthalmic Photography 16-Bit Image Storage
Stereometric Relationship Storage
Ophthalmic Tomography Image Storage
Wide Field Ophthalmic Photography Stereographic Projection Image Storage
Wide Field Ophthalmic Photography 3D Coordinates Image Storage
Ophthalmic Optical Coherence Tomography En Face Image Storage
Ophthalmic Optical Coherence Tomography Bscan Volume Analysis Storage
VL Whole Slide Microscopy Image Storage
VL Multiframe Image Storage RETIRED
Lensometry Measurements Storage
Autorefraction Measurements Storage
Keratometry Measurements Storage
Subjective Refraction Measurements Storage
Visual Acuity Measurements Storage

Supported Referenced SOP Classes
Spectacle Prescription Report Storage
Ophthalmic Axial Measurements Storage
Intraocular Lens Calculations Storage
Macular Grid Thickness And Volume Report Storage
Ophthalmic Visual Field Static Perimetry Measurements Storage
Ophthalmic Thickness Map Storage
Corneal Topography Map Storage
Basic Text SR Storage
Enhanced SR Storage
Comprehensive SR Storage
Comprehensive 3D SR Storage
Extensible SR Storage
Procedure Log Storage
Mammography CAD SR Storage
Key Object Selection Document Storage
Chest CAD SR Storage
X-Ray Radiation Dose SR Storage
Radiopharmaceutical Radiation Dose SR Storage
Colon CAD SR Storage
Implantation Plan SR Document Storage
Acquisition Context SR Storage
Simplified Adult Echo SR Storage
Patient Radiation Dose SR Storage
Planned Imaging Agent Administration SR Storage
Performed Imaging Agent Administration SR Storage
Content Assessment Results Storage
Encapsulated PDF Storage
Encapsulated CDA Storage
Encapsulated STL Storage
Positron Emission Tomography Image Storage

Supported Referenced SOP Classes
Legacy Converted Enhanced PET Image Storage
Enhanced PET Image Storage
Basic Structured Display Storage
CT Defined Procedure Protocol Storage
CT Performed Procedure Protocol Storage
Protocol Approval Storage
RT Image Storage
RT Dose Storage
RT Structure Set Storage
RT Beams Treatment Record Storage
RT Plan Storage
RT Brachy Treatment Record Storage
RT Treatment Summary Record Storage
RT Ion Plan Storage
RT Ion Beams Treatment Record Storage
RT Physician Intent Storage
RT Segment Annotation Storage
RT Radiation Set Storage
CArm Photon Electron Radiation Storage
RT Beams Delivery Instruction Storage
RT Brachy Application Setup Delivery Instruction Storage
Hanging Protocol Storage
Generic Implant Template Storage
Implant Template Group Storage
Implant Assembly Template Storage

INOBITEC DICOM Server (PACS) Store Service AE will return the following Status Code values in N-ACTION Responses:

Service	Further	Error	Behaviour
Status	Meaning	Code	
Success	Success	0000	The SCP has successfully received the Storage Commitment Push Model N-ACTION Request and can process the commitment request for the indicated SOP Instances.

INOBITEC DICOM Server (PACS) Store Service AE will exhibit the following behaviour according to the Status Code value returned in an N-EVENT-REPORT Response from a destination Storage Commitment Push Model SCU:

Service Status	Further Meaning	Error Code	Behaviour
Success	Success	0000	The SCP has successfully received the Storage Commitment Push Model N-ACTION Request and can process the commitment request for the indicated SOP Instances.
*	*	Any Other Code	This is treated as a permanent Failure. Error indication message is output to the Service Logs.

The next table report the INOBITEC DICOM Server (PACS) Storage Server behaviour in case of communication failure:

Exception	Behaviour
Timeout expiry for an expected DICOM Message Request (DIMSE level timeout). I.e. The STORAGE-SCP AE is waiting for the next N-ACTION Request on an open Association but the timer expires.	The Association is aborted by issuing a DICOM A-ABORT. If some Composite SOP Instances have been successfully received over the same Association via the Storage Service then they are maintained in the database. They are not automatically discarded because of a later Storage Commitment messaging failure. Any previously received Storage Commitment Push Model N-ACTION Requests will still be fully processed. Error indication message is output to the Service Logs. No message is posted to the User Interface.

Exception	Behaviour	
Timeout expiry for an expected DICOM PDU or TCP/IP packet (Low-level timeout).	The Association is aborted by issuing a DICOM A-ABORT. If some Composite SOP Instances have been successfully received over the same Association via the Storage Service then they are maintained in the database. They are not automatically discarded because of a later Storage Commitment messaging failure. Any previously received Storage Commitment Push Model N-ACTION Requests will still be fully processed. Error indication message is output to the Service Logs. No message is posted to the User Interface.	
Association A-ABORTed by the SCU or the network layers indicate communication loss (i.e. low-level TCP/IP socket closure).	The TCP/IP socket is closed. If some Composite SOP Instances have been successfully received over the same Association via the Storage Service then they are maintained in the database. They are not automatically discarded because of a later Storage Commitment messaging failure. Any previously received Storage Commitment Push Model N-ACTION Requests will still be fully processed. Error indication message is output to the Service Logs. No message is posted to the User Interface.	

3.2.1.4.2 Activity – Handling Query and Retrieval Requests

3.2.1.4.2.1 Description and Sequencing of Activities

INOBITEC DICOM Server (PACS) Store Service AE accepts Associations only if they have valid Presentation Contexts. If none of the requested Presentation Contexts are accepted then the Association Request itself is rejected. It can be configured to only accept Associations from certain Application Entities.

If Store Service AE receives a query (C-FIND) request then the response(s) will be sent over the same Association used to send the C-FIND-Request.

If Store Service AE receives a retrieval (C-GET) request then the responses will be sent over the same Association used to send the C-GET-Request. Requested SOP Instances will be translated to the Association's Transfer Syntax (translation for video format transfer syntaxes is not supported).

If Store Service AE receives a retrieval (C-MOVE) request then INOBITEC DICOM Server (PACS) will try convert the responses in preferred Transfer Syntax for the destination AE (if specified in the web administration console) and send the requested SOP Instances to the C-MOVE Destination over a newly created Association with destination AE's preferred Transfer Syntax and report in the C-MOVE-Response any success or failure status of each attempt to send a Composite SOP Instance. If convert is failed than the INOBITEC DICOM Server (PACS) sent the requested SOP Instances to the C-MOVE Destination over a newly created Association with requested SOP Instance to the C-MOVE Destination over a newly created requested SOP Instance to the C-MOVE Destination over a newly created Association with requested SOP Instance's Transfer Syntax. The Store Service AE will send the requested SOP Instances to the C-MOVE Destination over a newly created Association with requested SOP Instances to the C-MOVE Destination over a newly created Association with requested SOP Instances to the C-MOVE Destination over a newly created Association with requested SOP Instances to the C-MOVE Destination over a newly created Association with requested SOP Instances to the C-MOVE Destination over a newly created Association with requested SOP Instances to the C-MOVE Destination over a newly created Association with requested SOP Instances to the C-MOVE Destination over a newly created Association with requested SOP Instances to the C-MOVE Destination over a newly created Association with requested SOP Instances to the C-MOVE Destination over a newly created Association with requested SOP Instances to the C-MOVE Destination over a newly created Association with

requested SOP Instance's Transfer Syntax and report in the C-MOVE-Response any success or failure status of each attempt to send a Composite SOP Instance.

The Store Service AE may reject Association attempts as shown in the table below. The Result, Source and Reason / Diag columns represent the values returned in the corresponding fields of an ASSOCIATE-RJ PDU (see PS 3.8, Section 9.3.4).

Result	Source	Reason	Description
1- rejected perma- nent	user	3 – calling AE title not recog- nized	The Association request contained an unrecognized Calling AE Title. An association request with the same parameters will NOT succeed at a later time unless configuration changes are made.

3.2.1.4.2.2 Accepted Presentation Contexts

INOBITEC DICOM Server (PACS) Store Service will accept Presentation Contexts as shown in the following table:

Abstract Syntax		Transfer S	yntax	Role	Ext.
Name	UID	Name List	UID List		Neg.
Verification SOP Class	1.2.840.10008. 1.1	Implicit VR Little Endian	1.2.840.10008. 1.2	SCP	None
Patient Root Q/R Information	1.2.840.10008. 5.1.4.1.2.1.1	Implicit VR Little Endian	1.2.840.10008. 1.2	SCP	Relational queries
Model – FIND		Explicit VR Little Endian	1.2.840.10008. 1.2.1		
Study Root Q/R Information	1.2.840.10008. 5.1.4.1.2.2.1	Implicit VR Little Endian	1.2.840.10008. 1.2	SCP	Relational queries
Model – FIND		Explicit VR Little Endian	1.2.840.10008. 1.2.1		
Study Root Q/R Information	1.2.840.10008. 5.1.4.1.2.2.2	Implicit VR Little Endian	1.2.840.10008. 1.2	SCP	Relational queries
Model – MOVE		Explicit VR Little Endian	1.2.840.10008. 1.2.1		

Abstract Syntax		Transfer Syntax		Role	Ext.
Name	UID	Name List	UID List	-	Neg.
Study Root Q/R Information	1.2.840.10008. 5.1.4.1.2.2.3	Implicit VR Little Endian	1.2.840.10008. 1.2	SCP	Relational queries
Model – GET		Explicit VR Little Endian	1.2.840.10008. 1.2.1	-	

3.2.1.4.2.3 Specific Conformance for Query SOP Classes

The Store Service AE supports hierarchical and relational queries. There are no attributes always returned by default. Only those attributes requested in the query identifier are returned.

Query responses always return values from the INOBITEC DICOM Server (PACS) database. Exported SOP Instances are can be updated with the latest values kept in the database prior to export. Thus, a change in Patient demographic information will be contained in both the C-FIND Responses and any Composite SOP Instances exported to a C-MOVE Destination AE.

Patient Root Information Model: All required search keys on each of the four levels (Patient, Study, Series, and Image) are supported. However, the Patient ID (0010,0020) key must have at least a partial value if the Patient's Name (0010,0010) is not present in a Patient Level query.

Study Root Information Model: All the required search keys on each of the three levels (Study, Series, and Image) are supported. If no partial values are specified for Study attributes then either the Patient ID (0010,0020) key or the Patient's Name (0010,0010) must have at least a partial value specified.

Patient/Study Only Information Model: All the required search keys on the Patient and Study levels are supported. The Patient ID (0010,0020) key must be at least partially stated if the Patient's Name (0010,0010) is not present in a Patient Level query.

Patient Root C-FIND SCP Supported Elements:

Attribute Name	Tag	VR	Types of Matching			
SOP Common						
Specific Character Set	0008,0005	CS	NONE			
Patient Level						
Patient's Name	0010,0010	PN	S,*,U			
Patient ID	0010,0020	LO	S,*,U			
Patient's Sex	0010,0040	CS	S,*,U			
Patient's Birth Date	0010,0030	DA	S,U,R			
Study Level						
Study Instance UID	0020,000D	UI	S,L			

Attribute Name	Tag	VR	Types of Matching
Study Date	0008,0020	DA	S,U,R
Study Time	0008,0030	ТМ	S,U,R
Study Description	0008,0130	LO	S,*,U
Accession Number	0008,0050	SH	S,*,U
Modalities In Study	0008,0061	CS	S,*,U
Series Level	•		
Series Instance UID	0020,000E	UI	S,L
Series Description	0008,103E	LO	S,*,U
Series Date	0008,0021	DA	S,U,R
Series Time	0008,0031	ТМ	S,U,R
Series Number	0008,0050	IS	S,*,U
Series Modality	0008,0060	CS	S,*,U
Image Level			
SOP Instance UID	0008,0018	UI	S,L
SOP Class UID	0008,0016	UI	S,L
Image Date	0008,0023	DA	S,U,R
Image Time	0008,0033	ТМ	S,U,R
Instance Number	0020,0013	IS	S,*,U

Study Root C-FIND SCP Supported Elements:

Attribute Name	Tag	VR	Types of Matching
SOP Common			
Specific Character Set	0008,0005	CS	NONE
Study Level			
Patient's Name	0010,0010	PN	S,*,U
Patient ID	0010,0020	LO	S,*,U
Patient's Sex	0010,0040	CS	S,*,U
Patient's Birth Date	0010,0030	DA	S,U,R
Study Instance UID	0020,000D	UI	S,L

Attribute Name	Tag	VR	Types of Matching
Study Date	0008,0020	DA	S,U,R
Study Time	0008,0030	ТМ	S,U,R
Study Description	0008,0130	LO	S,*,U
Accession Number	0008,0050	SH	S,*,U
Modalities In Study	0008,0061	CS	S,*,U
Series Level		1	
Series Instance UID	0020,000E	UI	S,L
Series Description	0008,103E	LO	S,*,U
Series Date	0008,0021	DA	S,U,R
Series Time	0008,0031	ТМ	S,U,R
Series Number	0008,0050	IS	S,*,U
Series Modality	0008,0060	CS	S,*,U
Image Level			
SOP Instance UID	0008,0018	UI	S,L
SOP Class UID	0008,0016	UI	S,L
Image Date	0008,0023	DA	S,U,R
Image Time	0008,0033	ТМ	S,U,R
Instance Number	0020,0013	IS	S,*,U

Types of Matching: The types of Matching supported by the C-FIND SCP. An "S" indicates the identifier attribute uses Single Value Matching, an "R" indicates Range Matching, an "*" indicates wildcard matching, a "U" indicates Universal Matching, and an "L" indicates that UID lists are supported for matching. "NONE" indicates that no matching is supported, but that values for this Element are requested to be returned (i.e. universal matching).

INOBITEC DICOM Server (PACS) Store Service C-FIND Response Status:

Service	Further	Error	Behaviour
Status	Meaning	Code	
Success	Success	0000	Matching is complete. No final identifier is supplied.

Service Status	Further Meaning	Error Code	Behaviour
Error	Processing Failure	c000	This status is returned due to internal errors such as a processing failure response on a query of the internal database. The appropriate Status will be sent in the C-FIND Response. Error indication message is output to the Service Log.
Cancel	Matching terminated due to Cancel Request	fe00	The C-FIND SCU sent a Cancel Request. This has been acknowledged and the search for matches has been halted. Cancel indication message is output to the Service Log.
Pending	Matches are continuing and current match is supplied	ff01	Indicates that the search for further matches is continuing. This is returned when each successful match is returned and when further matches are forthcoming. Pending indication message is output to the Service Log.

INOBITEC DICOM Server (PACS) Store Service C-GET Response Status:

Service Status	Further Meaning	Error Code	Behaviour
Success	Success	0000	The remote Storage SCP has successfully stored the exported SOP Instance. The appropriate PENDING or SUCCESS Status will be sent in the C-GET Response. Success indication message is output to the Service Log.
Pending	Pending	ff00	Transmission in progress.
Error	Unable To Process	c000	This is treated as a permanent Failure. The appropriate Status will be sent in the C-GET Response. Error indication message is output to the Service Log.
Cancelled	Sub Operations Terminated Due To Cancel Indication	fe00	Image transmission was cancelled before all images send.

Service	Further	Error	Behaviour
Status	Meaning	Code	
*	*	Any other status code	This is treated as a permanent Failure. The appropriate Status will be sent in the C-GET Response. Error indication message is output to the Service Log.

INOBITEC DICOM Server (PACS) Store Service C-MOVE Response status:

Service Status	Further Meaning	Error Code	Behaviour
Success	Success	0000	The remote Storage SCP has successfully stored the exported SOP Instance. The appropriate PENDING or SUCCESS Status will be sent in the C-MOVE Response. Success indication message is output to the Service Log.
Pending	Pending	ff00	Transmission in progress.
Error	Unable To Process	c000	This is treated as a permanent Failure. The appropriate Status will be sent in the C-MOVE Response. Error indication message is output to the Service Log.
Cancelled	Sub Operations Terminated Due To Cancel Indication	fe00	Image transmission was cancelled before all images send.
*	*	Any other status code	This is treated as a permanent Failure. The appropriate Status will be sent in the C-MOVE Response. Error indication message is output to the Service Log.

3.2.2 MWL Service Application Entity Specification

3.2.2.1 SOP Classes

INOBITEC DICOM Server (PACS) MWL Service Application Entity provides Standard Conformance to the following SOP Classes:

SOP Class Name	SOP Class UID	SCU	SCP
Verification SOP Class	1.2.840.10008.1.1	No	Yes

SOP Class Name	SOP Class UID	SCU	SCP
Modality Worklist Information Model - FIND	1.2.840.10008.5.1.4.31	No	Yes
Modality Performed Procedure Step SOP Class	1.2.840.10008.3.1.2.3.3	No	Yes

3.2.2.2 Association Establishment Policy

3.2.2.2.1 General

INOBITEC DICOM Server (PACS) MWL Service AE can both accept and propose Association Requests. The MWL Service AE will accept Association Requests for the Verification and Query/Retrieve Services. It will propose Association for Verification and Storage services.

The DICOM standard application context name for DICOM 3.0 is always accepted and proposed:

Standard Application Context	1.2.840.10008.3.1.1.1

3.2.2.2.2 Number of Associations

INOBITEC DICOM Server (PACS) MWL Service AE can support multiple simultaneous Association requested by peer AEs. The number of Association requests is unlimited and can not be configured.

3.2.2.2.3 Asynchronous Nature

INOBITEC DICOM Server (PACS) MWL Service AE handle each association synchronously. The Inobitec DICOM Server (PACS) doesn't support asynchronous operations in an association.

Maximum number of outstanding asynchronous	1 (Not configurable)
transactions	i (i tot configurable)

3.2.2.3 Association Initiation Policy

The MWL Service AE does not initiate Associations.

3.2.2.4 Association Acceptance Policy

3.2.2.4.1 Activity – External Peer AE requests MWL query

3.2.2.4.1.1 Description and Sequencing of Activities

The MWL Service AE accepts Association only if they have valid Presentation Contexts. If none of the requested Presentation Contexts are accepted then the Association Requests itself is rejected. It can be configured to only accept Association from certain Application Entities.

When Modality Worklist SCUs query the MWL Service AE the queries run against the MWL items in the local database.

When an association has been established the Sequencing of Real-World Activities is as described in Section 3.1.1, "Sequencing of Real-World Activities".

The Modality Worklist Server AE may reject Association attempts as shown in the table below. The Result, Source and Reason / Diag columns represent the values returned in the corresponding fields of an ASSOCIATE-RJ PDU (see PS 3.8, Section 9.3.4).

Result	Source	Reason	Description
1- rejected perma- nent	user	3 – calling AE title not recog- nized	The Association request contained an unrecognized Calling AE Title. An association request with the same parameters will NOT succeed at a later time unless configuration changes are made.

3.2.2.4.1.2 Accepted Presentation Contexts

INOBITEC DICOM Server (PACS) MWL Service will accept Presentation Contexts as shown in the following table:

Abstract Syntax		Transfer Syntax		Role	Ext.
Name	UID	Name List UID List			Neg.
Verification SOP Class	1.2.840.10008. 1.1	Implicit VR Little Endian	1.2.840.10008. 1.2	SCP	None
Modality Worklist	1.2.840.10008. 5.1.4.31	Implicit VR Little Endian	1.2.840.10008. 1.2	SCP	None
Information Model - FIND		Explicit VR Little Endian	1.2.840.10008. 1.2.1		
		Explicit VR Big Endian	1.2.840.10008. 1.2.2		
Modality 1.2.840.10008. Performed 3.1.2.3.3		Implicit VR Little Endian	1.2.840.10008. 1.2	SCP	None
Procedure Step SOP Class	5.1.2.5.5	Explicit VR Little Endian	1.2.840.10008. 1.2.1		
		Explicit VR Big Endian	1.2.840.10008. 1.2.2		

If the Called AET is not corresponding to the actual MWL Service AET, only the Presentation Context for the Verification SOP Class will be accepted.

3.2.2.4.1.3 Specific Conformance for Verification SOP Class

INOBITEC DICOM Server (PACS) provides standard conformance to the DICOM Verification Service Class as a SCP. The status code for the C-ECHO is described in the following table:

Service	Further	Error	Behaviour
Status	Meaning	Code	
Success	Success	0000	The C-ECHO request is accepted

3.2.2.4.1.4 Specific Conformance for Modality Worklist SOP Class

Return attributes depend on the information provided by the connected HIS/RIS. There are no attributes always returned by default. Only those attributes requested in the query identifier are returned. Query responses always return values from the Modality Worklist Server database.

Modality Worklist C-FIND SCP Supported Elements:

Attribute Name	Tag	VR	Types of Matching		
SOP Common					
Specific Character Set	0008,0005	CS	NONE		
MWL Level	-				
Accession Number	0008,0050	SH	S,*,U		
Admission ID	0038,0010	LO	S,*,U		
Patient's Name	0010,0010	PN	S,*,U		
Patient ID	0010,0020	LO	S,*,U		
Patient's Sex	0010,0040	CS	S,*,U		
Patient's Birth Date	0010,0030	DA	S,U,R		
Scheduled station AE title	0040,0001	AE	S		
Modality	0008,0060	CS	S		
Scheduled Performing Physician's Name	0040,0006	PN	S,*		
Scheduled Procedure Step Start Date	0040,0002	DA	S,R		
Scheduled Procedure Step Start Time	0040,0003	ТМ	S,R		
Scheduled Procedure Step Description	0040,0007	LO	S,*,U		
All other			NONE		

Types of Matching: The types of Matching supported by the C-FIND SCP. An "S" indicates the identifier attribute uses Single Value Matching, an "R" indicates Range Matching, an "*" indicates wildcard matching, a "U" indicates Universal Matching. "NONE" indicates that no matching is supported, but that values for this Element are requested to be returned. INOBITEC DICOM Server (PACS) MWL Server C-FIND Response Status:

Service Status	Further Meaning	Error Code	Behaviour
Success	Success	0000	Matching is complete. No final identifier is supplied
Error	Processing Failure	c000	This status is returned due to internal errors such as a processing failure response on a query of the internal database. The appropriate Status will be sent in the C-FIND Response. Error indication message is output to the Service Log.
Cancel	Matching terminated due to Cancel Request	fe00	The C-FIND SCU sent a Cancel Request. This has been acknowledged and the search for matches has been halted. Cancel indication message is output to the Service Log.
Pending	Matches are continuing and current match is supplied	ffO1	Indicates that the search for further matches is continuing. This is returned when each successful match is returned and when further matches are forthcoming. Pending indication message is output to the Service Log.

MWL Service AE Communication Failure Reasons:

Exception	Behaviour
Timeout expiry for an expected DICOM Message Request (DIMSE level timeout). I.e. The MWL-SCP AE is waiting for the next Requests on an open Association but the timer expires.	The Association is aborted by issuing a DICOM A-ABORT. If some request have been successfully received over the same Association via the MWL Service then they are processed. They are not automatically discarded because of a later messaging failure. Any previously received requests will still be fully processed. Error indication message is output to the Service Logs. No message is posted to the User Interface.

Exception	Behaviour
Timeout expiry for an expected DICOM PDU or TCP/IP packet (Low-level timeout).	The Association is aborted by issuing a DICOM A-ABORT. If some request have been successfully received over the same Association via the MWL Service then they are processed. They are not automatically discarded because of a later messaging failure. Any previously received requests will still be fully processed. Error indication message is output to the Service Logs. No message is posted to the User Interface.
Association A-ABORTed by the SCU or the network layers indicate communication loss (i.e. low-level TCP/IP socket closure).	The TCP/IP socket is closed. If some request have been successfully received over the same Association via the MWL Service then they are processed. They are not automatically discarded because of a later messaging failure. Any previously received requests will still be fully processed. Error indication message is output to the Service Logs. No message is posted to the User Interface.

3.2.2.4.1.5 Specific Conformance for Modality Performed Procedure Step SOP Class

INOBITEC DICOM Server (PACS) MWL Service supports forwarding messages to two different destinations. It starts issuing messages to the configured destinations immediately after it accepts the corresponding messages from the acquisition modality.

An acquisition modality informs the MWL Service that a particular Performed Procedure Step has started through the MPPS-N-CREATE Service.

An acquisition modality informs the MWL Service that a particular Performed Procedure Step is completed through the MPPS-N-SET service.

The Real World activity associated with the MPPS-N-CREATE and MPPS-N-SET commands, is triggered by the acquisition modality. The MWL Service MPPS information as an SCU to the Order Filler/System Scheduler and optionally to the report manager.

INOBITEC DICOM Server (PACS) MWL Service AE provides standard conformance to the DICOM 3.0 Performed Procedure Step Service Class as an SCP for the following SOP Class:

INOBITEC DICOM Server (PACS) MWL Service AE receives MPPS-N-CREATE and MPPS-N-SET and acts as SCU to save it in database.

3.3 Physical Network Interfaces

3.3.1 Supported Communication Stacks

DICOM Upper Layer over TCP/IP is supported.

3.3.2 TCP/IP Stack

Depending on TCP/IP stack supported by operation system.

3.3.3 Physical Network Interfaces

Depending on physical medium supported by operation system.

3.3.4 Additional Protocols

3.3.4.1 WADO

INOBITEC DICOM Server (PACS) provides standard conformance to the Web Access to DICOM Persistent Objects (WADO) as defined in PS3.18.

3.3.4.1.1 WADO Description

The WADO standard specifies a Web-based service for accessing and presenting DICOM persistent objects, such as images and medical imaging reports. WADO is intended for the distribution of results and images to healthcare professionals. It provides a simple mechanism for accessing a DICOM persistent object from HTML pages through HTTP, using DICOM UIDs. Data can be retrieved either in a presentation-ready form as specified by the requester, such as JPEG, or in a native DICOM format.

3.3.4.1.2 WADO Interface Specification

The message semantics are defined by the Inobitec DICOM Server REST API v2.0. The WADO Retrieve transaction is performed by an Imaging Consumer which sends an HTTP Request-URI to the web server of Inobitec DICOM Server (PACS). The Imaging Consumer generates the HTTP Request-URI to retrieve a DICOM instance. The DICOM instance is specified with its Study Instance UID, Series Instance UID, and SOP Instance UID in the HTTP Request-URI. The Imaging Document Consumer must obtain the host information, such as web server location and script language, of the web server to perform this transaction. Inobitec DICOM Server (PACS) WADO interface supports a number of parameters in the WADO HTTP Request-URI, as described in the following table:

Parameter Name	Parameter Description	Required	Supported
requestType	Type of the HTTP request performed	No	No
contentType	MIME type of the response	No	Yes*
studyUID	UID of the study	No	Yes**
seriesUID	UID of the series	No	Yes**
objectUID	UID of the image	Yes	Yes**
charset	Charset of the response	No	No
anonymize	Anonimyze image	No	No
add-annotations	Annotation of the object	No	Yes
rows	Number of pixel rows	No	Yes
columns	Number of pixel columns	No	Yes

Parameter Name	Parameter Description	Required	Supported
region	Region of image	No	No
windowCenter	Window center of image	No	No
windowWidth	Window width of image	No	No
frameNumber	Frame number of the single frame in a multi-frame image	No	No
imageQuality	Image quality factor	No	No
presentationUID	UID of the presentation object	No	No
presentationSeriesUID	UID of the series containing the presentation object	No	No
thumbnailID	ID of object, that used as thumbnail	No	No
backgroung-color	The hexadecimal representation of the background color	No	Yes

* The content type should be passed in the HTTP header "Accept". INOBITEC DICOM Server (PACS) WADO interface accepts the following MIME types:

- application/dicom
- application/json
- image/jpeg
- image/png

If the MIME type is "application/dicom", INOBITEC DICOM Server (PACS) will return the DI-COM object as stored in the database, without transfer syntax conversion. No transfer syntax conversion is supported. Only the original transfer syntax (as stored in the INOBITEC DICOM Server (PACS) database) is supported.

INOBITEC DICOM Server (PACS) don't support the following MIME types:

- video/mpeg
- image/gif
- image/jp2
- text/xml
- text/rtf
- application/pdf
- HL7 CDA

** UIDs should be specified in URI as resource name.

3.3.4.1.2.1 Expected Actions

Upon receipt of the WADO HTTP Request, the INOBITEC DICOM Server (PACS) parses the request and if there are no errors, constructs an HTTP Get Response with the requested DICOM instance content and returns the response with one of HTTP response codes:

- 200 ok
- 400 wrong message format
- 404 can not locate requested DICOM SOP Instance
- 406 unsupported MIME type
- 500 internal server error

3.3.4.1.2.2 Example of WADO URI

The following is an example of an HTTP Request-URI for retrieving a persistent DICOM object using WADO:

http://127.0.0.1:8000/objects/1.2.840.113704.7.1.1.6124.110785999.7

The following is an example of an HTTP Request-URI for retrieving a persistent DICOM object as PNG image using WADO:

http://127.0.0.1:8000/objects/1.2.840.113704.7.1.1.6124.110785999.7?&columns=779&rows=779&add-annotations=true

3.3.5 Security Profiles

INOBITEC DICOM Server (PACS) supports the TLS 1.0 security profile.

4. Configuration

4.1 AE Title/Presentation Address Mapping

The local AE Titles and TCP ports are configurable by manually editing the configuration file srv_settings.ini, which placed in */etc/pacs-srv* in Linux or *<INSTALL_DIR>/conf* in Windows.

Application Entity	Default AE Title	Default TCP/IP Port
INOBITEC DICOM Server (PACS) Store Service	PACS_Inobitec	3000
INOBITEC DICOM Server (PACS) Secure Store Service	PACS_Inobitec	3100
INOBITEC DICOM Server (PACS) MWL Service	PACS_Inobitec	3001
INOBITEC DICOM Server (PACS) Secure MWL Service	PACS_Inobitec	3101

All INOBITEC DICOM Server (PACS) Application Entities use common AE Title. By default, secured services are disabled.

4.2 Remote AE Title

Remote AE Titles, TCP/IP Addresses and ports can be configured through web interface. In the default configuration, Association Requests with any Calling AET will be accepted.

4.3 Parameters

The following parameters can be configured:

- Local/Remote AE Title;
- Accept association from any AE Titles;
- Activate unsecure Store Service;

- Unsecure Store Service TCP/IP port;
- Activate unsecure MWL Service;
- Unsecure MWL Service TCP/IP port;
- Activate secure Store Service;
- Secure Service TCP/IP port;
- Activate secure MWL Service;
- Secure MWL Service port;
- Overwriting images in storage.

5. Media Interchange

INOBITEC DICOM Server (PACS) does not support Media Storage.

6. Support for Extended Character Sets

The specific character set value is stored in the file DICOM Tag field (0008,0005). List of supported character sets in follow table:

Code	Description
ISO_IR 100	Latin alphabet #1
ISO_IR 101	Latin alphabet #2
ISO_IR 109	Latin alphabet #3
ISO_IR 110	Latin alphabet #4
UTF-8	Unicode
ISO_IR 192	Unicode
ISO_IR 127	Arabic
ISO_IR 144	Cyrillic
ISO_IR 126	Greek
ISO_IR 138	Hebrew
GB18030	Chinese
ISO 2022 IR 149	Korean
ISO 2022 IR 13	Japanese
ISO_IR 13	Japanese
ISO 2022 IR 87	Japanese

7. Security

7.1 Security Profiles

INOBITEC DICOM Server (PACS) supports secure DICOM communication in conformance with the Basic TLS Secure Transport Connection Profile. At default configuration, the TLS option is deactivated.